YEAR 7 ART FOUNDATION SKILLS - THE ABSTRACT



- Abstract- Art that does not attempt to represent reality. RAG
- Line- A path left by a moving point. Eg. horizontal, diagonal or curved. RAG
- 3. **Tone-** the degree of lightness or darkness of a shade or colour. **RAG**
- 4. Shape- Enclosed by a line. RAG
- **5. Form-** A three dimensional shape (sphere, cube or cone)
- 6. **Texture-** the surface quality of something. Actual texture- how it feels or surface texture how it looks like it feels. **RAG**
- Colour- 3 primary colours (Red, Yellow and Blue) Two primary colours mixed together make a secondary colour (Orange, Green or Purple) RAG
- 8. Pattern- A design created through repetition RAG
- 9. Value- How light or dark a colour is RAG
- **10. Gradual Shade-**The slow process of shading from one colour to another **RAG**
- 11. Process-The steps it takes to make something RAG
- 12. Mood- The feeling an artwork creates RAG
- 13. Symmetry- The mirror image of something RAG
- 14. Parallel- Lines that never meet RAG
- 15. Converging- Two lines that meet at a point. RAG



FRANK STELLA & MATT W MOORE









STEPHEN CONROY & SONIA DELAUNAY









Equipment



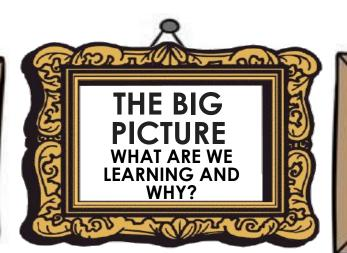




2B, 4B, 6B Colouring pencils



In this unit you will create an abstract piece of artwork to showcase your tonal skills.



CONSOLIDATE

Build on your knowledge from Key Stage 2.



- 1. Ability to shade from dark to light
- 2. Ability to mix colours successfully



LINKS TO LEARNING

Maths- Working with compasses to create angles.


LINKS TO LIFE

Finding out about artists in the Real world.

YEAR 7 ART FOUNDATION SKILLS -THE ABSTRACT







Scan me

FRANK STELLA







MATT W MOORE







YEAR 7 ART- Natural Form

- 1. Tint- When white is added to a colour. RAG
- 2. Shade- When black is added to a colour. RAG
- 3. Tone- Refers to the relative lightness or darkness of a colour. RAG
- Observational studies- To draw a subject as accurately as possible. RAG
- **5. Natural form-** An object found in nature that has not been changed or altered. **RAG**
- **Zoom in-** Refers to picking a section of an image you find most interesting in and recording it at a larger scale.**RAG**
- Applied texture- Refers to surface texture that adds a sense of depth or feel. RAG
- 8. Pressure- How hard or soft you press down with your pencil. RAG
- 9. Kiln- A type of large oven for baking pottery RAG
- 10. Bone Dry- Clay that is ready to be fired RAG
- 11. Slip- Liquid clay RAG
- 12. Scoring- Cutting or scratching the surface RAG
- 13. Firing- Applying heat to harden clay. RAG
- 14. Relief- A surface that is raised. RAG
- **15. Overlaid-** A decorative or contrasting design placed over the top of another. **RAG**



ANTONI GAUDI GEORGIA O'KEEFFE





KARL BLOSSFELDT



Equipment







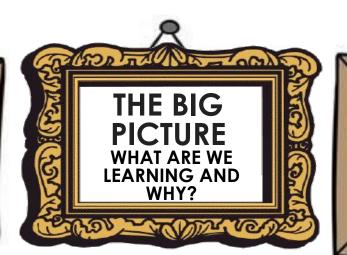


B, 6B Colouring pencils

Oil

OVERVIEW

In this unit you will create a clay tile inspired by natural form.



CONSOLIDATE

Your colour theory through mixing colours together.



- 1. How to roll out, join and mould clay into a design idea.
- 2. Experiment with colour using oil pastels



LINKS TO LEARNING

Science- firing process- when clay is fired it experiences major physical and chemical changes Design Technology- Ability to construct

a design idea.


LINKS TO LIFE

Working with different materials

YEAR 7 ART Natural Form

ANTONI GAUDI





Scan me

GEORGIA O'KEEFFE





KARL BLOSSFELDT



