


Click This Link


Knowledge Organiser: The Basics




B









D

Knowledge Organiser: Timbre and Dynamics

1. Dynamics - The volume of the music

RAG

2. Timbre - The sound of an instrument

RAG

3. The string family

RAG

4. The woodwind family

RAG

5. The brass family

RAG

6. The percussion family

RAG

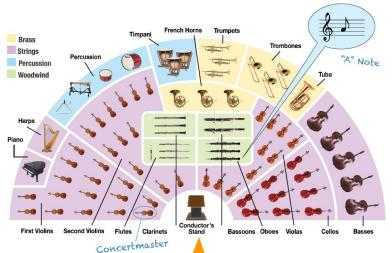
7. Italian dynamic markings such as pp,p,mp,mf,f,ff,sfz < and >

RAG

8. Instruments from the East such as sitar, tabla, djembe, bansuri

RAG

9. Instrumental techniques. These are things that are linked to that family or the specific instrument. Such as Arco (bow) and pizzicato (plucked). Roll on a drum kit.



10. This is a diagram is of the classical orchestra layout. It has changed and grown since the Baroque period. The baroque orchestra was much smaller, as instruments developed so did the orchestra size. The classical orchestra was much larger and then finally the orchestra of the romantic period was the largest. Notice the louder instruments are towards the back and there are less of them.

The conduct stands centre stage. To their is the conswer master(principle violin). Everyone tunes to that individual at concert A.

		Term	Symbol	Definition
	11.	Fortississimo	fff	very, very loud
	12.	Fortissimo	ff	very loud
	13.	Forte	f	loud
	14.	Mezzo forte	mf	a little loud
	15.	Mezzo piano	mp	a little soft
	16.	Piano	p	soft
	17.	Pianissimo	pp	very soft
	18.	Pianississimo	ppp	very, very sof
	19.	Crescendo	\bigvee	gradually getting louder
\	20.	Decrescendo	\bigwedge	gradually getting softer
	21.	Sforzando	sfz	suddenly, with a sudden emphasis

22. This diagram shows the main musical dynamics, their name, their symbol (Italian marking) and their meaning.