# 2022/2023 DESTINATION DATA

Oathall Community College

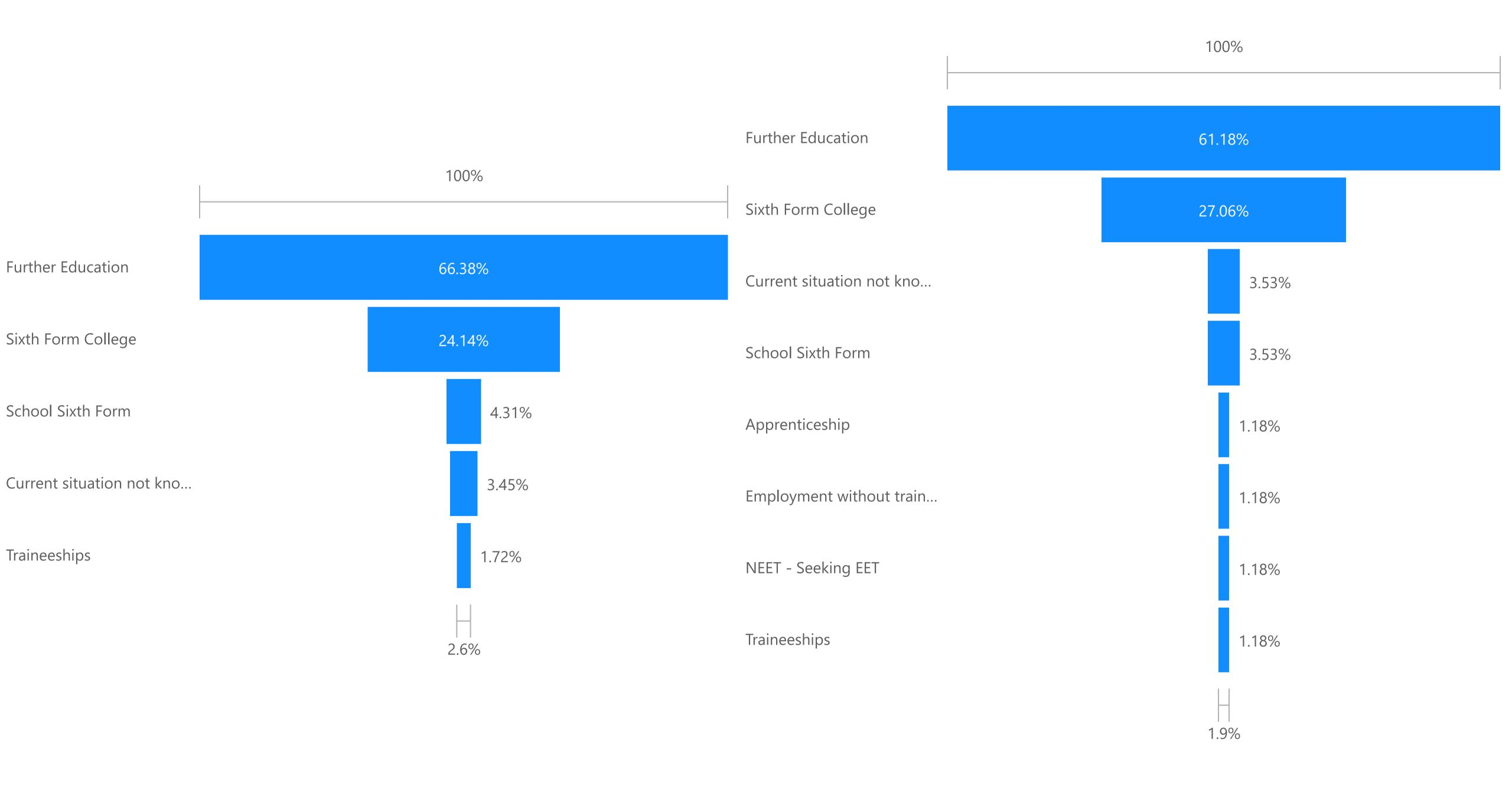
This destination data is based on the Annual Activity Survey which includes all pupils destination as of the 1st of November 2022. Those with unknown or NEET statuses may of since established a destination.

 $\checkmark$ 

Other school/college and unknown employer destinations refers to pupils that have a EET (Education Employment Training) status however the specific establishment name is unknown.

This destination data includes the pupils EET status and actual destination, along with additional data regarding gender, ethnicity and SEN Provision.

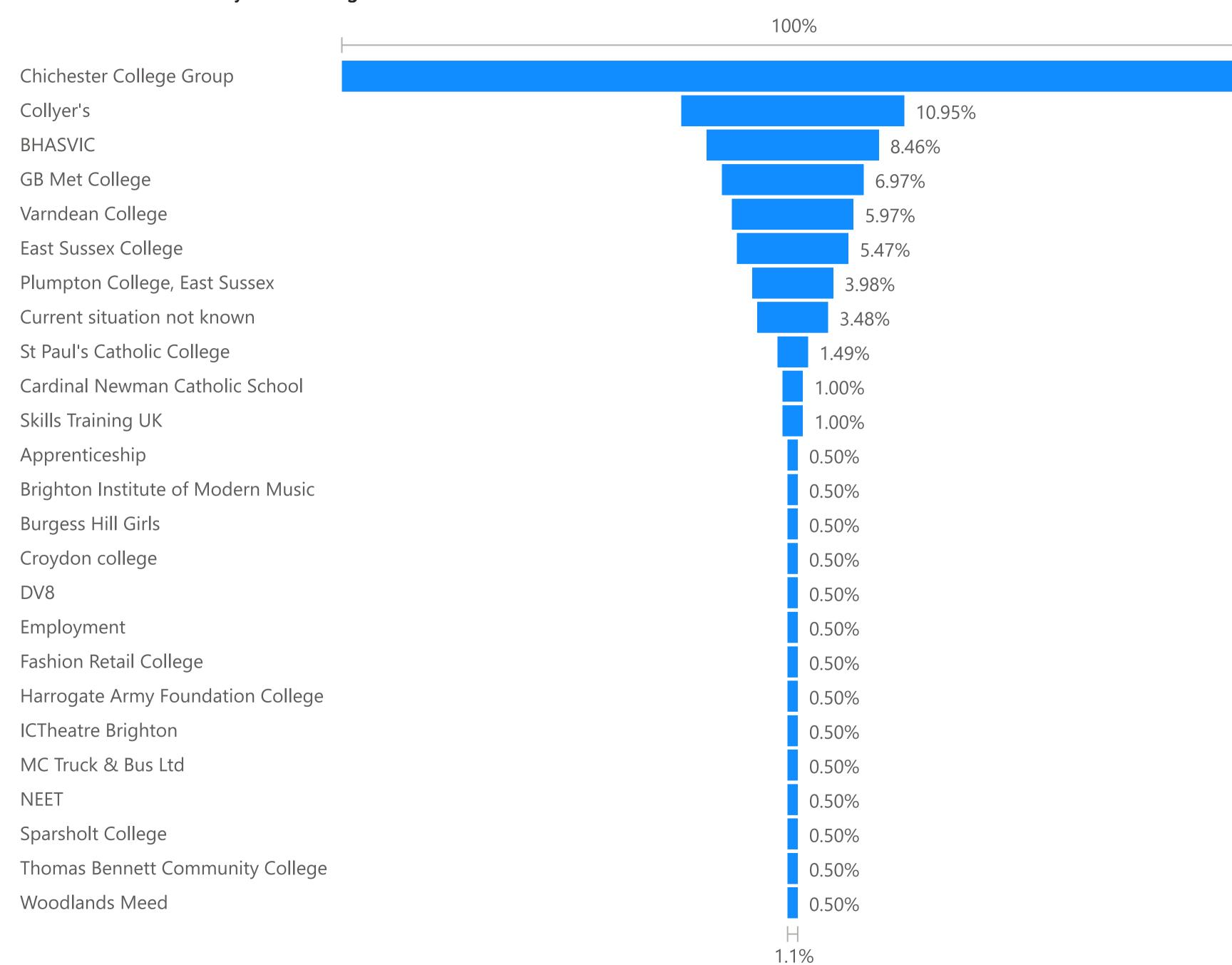




#### **Actual Destination**

Destination	Total	% of total
Apprenticeship	1	0.50%
BHASVIC	17	8.46%
Brighton Institute of Modern Music	1	0.50%
Burgess Hill Girls	1	0.50%
Cardinal Newman Catholic School	2	1.00%
Chichester College Group	89	44.28%
Collyer's	22	10.95%
Croydon college	1	0.50%
Current situation not known	7	3.48%
DV8	1	0.50%
East Sussex College	11	5.47%
Employment	1	0.50%
Fashion Retail College	1	0.50%
GB Met College	14	6.97%
Harrogate Army Foundation College	1	0.50%
ICTheatre Brighton	1	0.50%
MC Truck & Bus Ltd	1	0.50%
NEET	1	0.50%
Plumpton College, East Sussex	8	3.98%
Skills Training UK	2	1.00%
Sparsholt College	1	0.50%
St Paul's Catholic College	3	1.49%
Thomas Bennett Community College	1	0.50%
Varndean College	12	5.97%
Woodlands Meed	1	0.50%
Total	201	100.00%

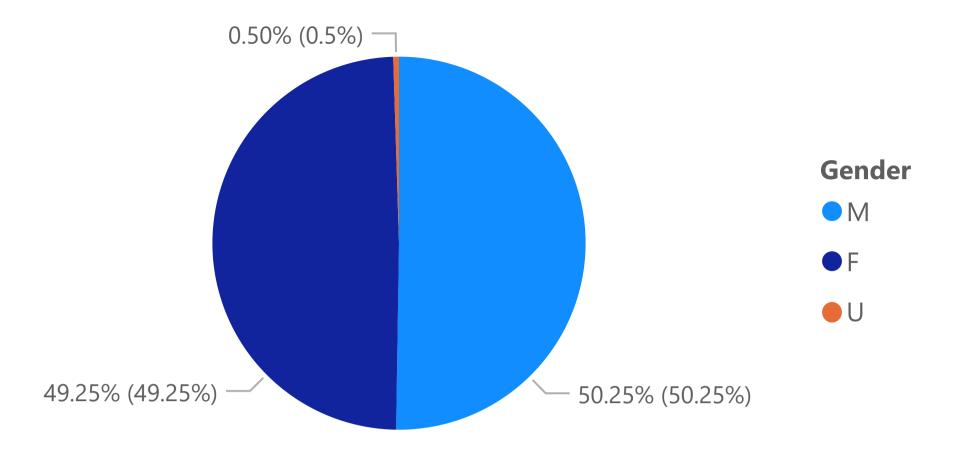
#### Actual Destination by Percentage



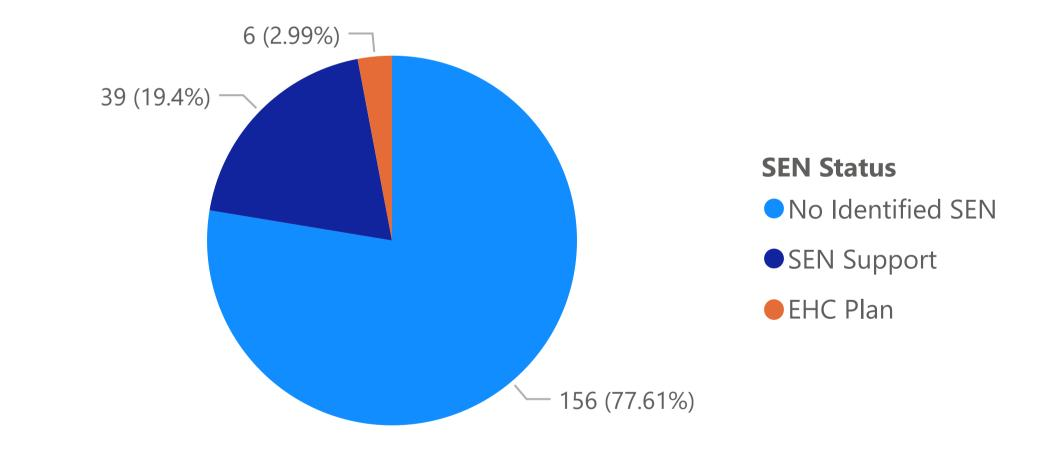
### **Destination Data by Status**

Total	116	85
Traineeships	2	1
Sixth Form College	28	23
School Sixth Form	5	3
NEET - Seeking EET		1
Further Education	77	52
Employment without training		1
Current situation not known	4	3
Apprenticeship		1
Destination Status	16	17
-		

### Gender by Percentage



# SEN Provision of Young People with destinations



#### Gender

Total	201
U	1
M	101
F	99
Gender	Total

## Ethnicity

White - British	Refused or Information Not Obtained	Other	Total
141	40	18	199