YII Support

A Short Guide That Might Just Make a Difference.





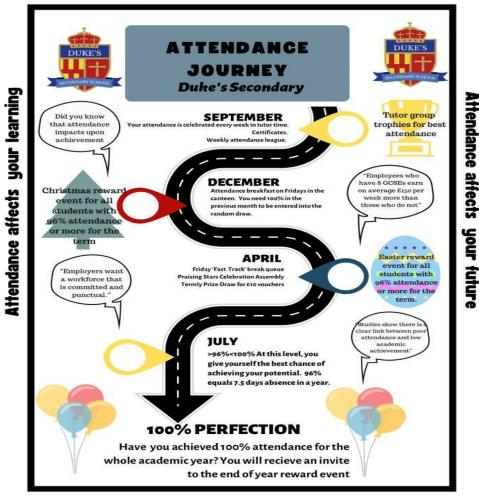
DID YOU KNOW....

Students with 100% attendance are more than twice as likely to achieve 5+ GCSEs grade 9-5

DUKE'S SECONDARY

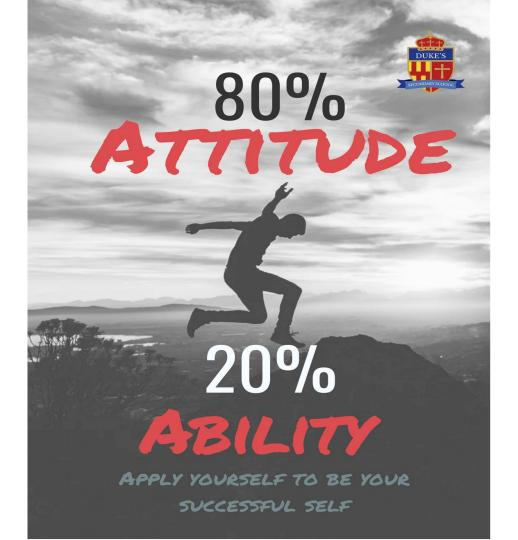


Your target is 96% attendance or more



ttendance

Attendance Matters





The Big Picture

Exams	Subjects	School Weeks From Now	Start Date	End Date
Vocational modular exams	All BTEC and CAMTECH subjects	4	Monday 8th January	Friday 19th January
Duke's Mock Exam Period	All GCSE subjects	6	Monday 22nd January	Friday 2nd February
Final GCSE period	All GCSE and Vocational subjects	18	Tuesday 6th May	Thursday 20th June

Organisation and Planning

Revision works best when you have thought about the WHAT and the WHEN

Spend time on a revision plan BEFORE you begin to revise

A REVISION PLAN will help you to:

- Cover everything
- Not forget anything
- Prioritise 'difficult' subjects
- Reduce your stress levels



The Right Revision Environment

There is no one right place to revise. However, effective revision is most likely to occur when the placed used is:

- Quiet
- Free from distractions such as TV and mobile phone
- Tidy and organised
- Well lit
- Has access to drinks and the occasional snack









3 Steps to Effective Examination Preparation



Learn Revise Test





The Revision Process

Using the correct process is important. Generally the best way is the 3 simple steps of LEARN > REVISE > TEST

LEARN - before you revise a topic, make sure you understand it. If you don't, then research it or ask your teacher

REVISE - There are many different ways to do this, but some are more effective than others. Simply reading your notes is not effective

TEST - Do a quiz or a past paper question. Using your knowledge helps move it from short to long term memory

Revision Techniques-

- Flash Cards
- Past Exam Papers, mark schemes
- Specifications
- Mnemonics
- Quiz
- Mind maps
- Flow Charts



English Language and Literature

Revision materials

(All students already have access to these)

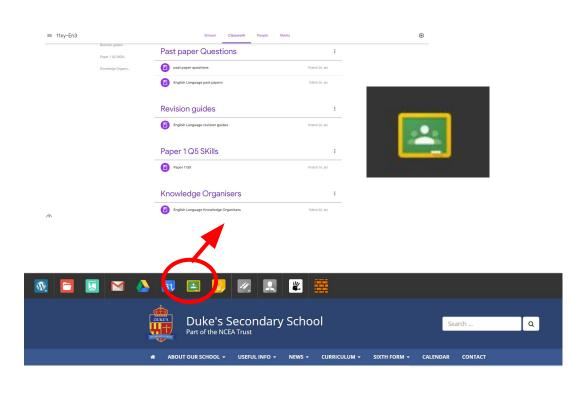




Google Classrooms

Every teacher shared revision materials for GCSE English Language and Literature - remember these are two different google classrooms

There is a video talking you through what to do for each paper on your Google Classroom - this is perfect for the night before the exam!



English Language Revision Guide

Comes with free online resource - can download to any device. We have copies available to borrow

Practice questions

Tips for each of the questions



Must be: English Language AQA

8700/1 8700/2





English Literature


Preparing for closed book exams


- **1. Macbeth** by William Shakespeare
- 2. The Strange Case of Dr. Jekyll and Mr. Hyde by R. L. Stevenson
- **3. An Inspector Calls** by J.B.Priestley
- AQA Power & Conflict poetry
- 5. AQA **Unseen** poetry


Copies of the texts, audiobooks, revision guides and past papers on Google Classroom.


Must be: English Literature AQA

<u>AQA</u> 8702/1 8702/2 Knowing the plot, characters, themes and key quotes is essential for success.











Both English Language and Literature

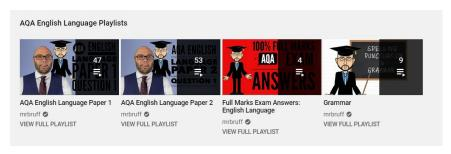
Watch YouTube tutorials:

- Model answers
- Exam tips
- Strategies for each question

Recommended:

Mr Bruff







Links to the in Google Classrooms

Knowledge organisers

Available to download from Google Classrooms

Tips for each of the questions, how to answer each question, terminology etc.

Question [marks] timi	ng How do I structure my respo	nse?		What key things	must I remember?	
Section A – READING 40 marks (50% of Language paper 1) 1 hour rollow the siming 1. List FOUR things [4 marks] 5 minutes Can quote or paraphrase		guidonce for each question, that's 50 minutes to plan and write your answers and 50 minutes for reading / checking Make surve each idea (inits backs to what the question has asked. Chack you are looking in the right part of the text (init: highlight a box around it)				
2. Now does the writer use larguing the present of the parties of		echniques	"Analyze - Say a lot about a little - this part gets the most marks. **Involve - Say a lot about a little - this part gets the most marks. **Involve - Say a lot about a little - this part gets the most marks. **Involve - Say a lot about a little - this part gets the most marks. **Words a speciate (Saccine), substitution, seek (saccine), seek (s			Sentence starters for analyse The writer uses a to This creates the effect that This use of a is effective because
4. To what extent do you agree with [statement] [16 marks] 30 minutes	with statement = respond to statement Evaluate** - In your own words = why do you agree /		Assigns – See 22 algormation The State of Comment on the Statement in your conn words explaining in detail why you speed / algore Remember — This question is worth 20 marks so you need to be writing more than for CO/20 miles are only in mark. And for all related Seveluction / analysis paragraphs and make sure you explain your dean lidea about it top			Sentence starters: I agree / disagree Because "" The writer uses This makes the reader think / feel / imagine
Section B – Creative W	riting 40 marks (50% of Language p	aper 1 – 45	minutes)			5
You are given a choice of writing a piece between enarrative and/of descriptive. 100 marks 2-8 marks content, 16 marks 1926 J 47 minutes		Thines to include for effects Varying payeraph length One sentence paragraph Range of sentence structures Range of punctuation ;; Ambitious vocabulary		Describing a picture: Annotate 4 or 5 things you can see, then annotate those things with emotions? colours/techniques/ 5 senses Writing from statement: Decide what the main events are. How do they happen? Why do they happen? Why do they happen? Why	Creative techniques: Similer - comparing two things with like or as (as sportkling as a diamond Metaphor - comparing things by unite if the boy is a glored Metaphor - comparing things by unite if the boy is a glored Metaphor - comparing things by unite if the boy is a glored of the sound that the stand of world Circlaily, and the stand of world Circlaily, and the standard of the	



Both English
Language and
Literature

PODCASTS

Listen to podcasts:


- Model answers
- Exam tips
- Strategies for each question

Recommended:

Mr Bruff

GCSE English revision pod









Both English
Language and
Literature



FLASHCARDS

Take key information from revision guide / knowledge organiser / podcast / video and make cards

Test yourselves, be tested or read through before exam

Both English
Language and
Literature



PAF Explain!	Question 1 is worth?	Presentational Devices
Comparison about Language Features? Question?	Structure for Question 4	Marks for Question 5
Question 6 is worth?	Reading Section: 3 Parts: Mood, Memory and?	Explain Similies



MINDMAPS

Take key information from your guide / knowledge organiser / podcast / video and make mindmaps

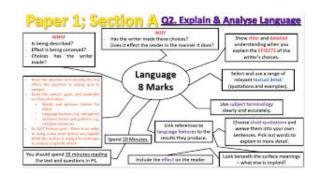
Mindmap each paper / question / skill group

Display in bedroom / be tested

Both English
Language and
Literature







Mini Quizzes

Take key information from revision guide / knowledge organiser / podcast / video and make quizzes and answer sheets

Test yourselves or be tested



- 1. What does AFORREST stand for?
- 2. How many marks is paper 1 Question 3 worth?
- 3. What is the key skill for paper 1 Question 2?
- 4. How should you structure your answer for paper 1 Question 4?
- 5. How long should you spend on question 5?

ANSWERS

- Anecdote,
 alliteration, fact,
 opinion, rhetorical
 question, repetition,
 emotive language,
 statistics, triplets
- 2. 12 marks
- 3. Language analysis
- Statement, evaluation, evidence, zoom in, effect (SEEZE)
- 5. 45 minutes

Both English Language and Literature

Skill will help both English Language and Literature

Practical tips:

Choose an extract from a book / newspaper article.

Underline effective words Then 'explode' the words to consider the effect – what the words make you think / feel / imagine

From:

Mrs Pratchett was dirty

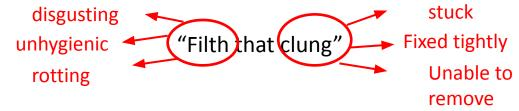
To...

Developing **analysis** skills

(needed for Paper 1 Q2 and Q4, Paper 2 Q3 and Q4

Her name was Mrs. Pratchett. She was a small skinny old had with a moustache on her upper lip and a mouth as sour as a green gooseberry. She never smiled. She never welcomed us when we went in, and the only times she spoke were when she said things like, 'I'm watchin' you so keep yer thievin' fingers off them chocolates!' Or 'I don't want you in 'ere just to look around! Either you forks out or you gets out'.

But by far the most loathsome thing about Mrs. Pratchett was the filth that clung around her. Her apron was grey and greasy. Her blouse had bits of breakfast all over it, toast-crumbs and tea stains and splotches of dried egg-yolk. It was her hands, however, that disturbed us most. They were disgusting. They were black with dirt and grime. They looked as though they had been putting lumps of coal on the fire all day long.



Mrs Pratchett was so dirty, she was unhygienic. The word 'filth' is effective because it makes us think that there was disgusting, rotting food on her and the verb 'clung' emphasizes how long it had been there as it would be very difficult to get off.

Language techniques (methods) Paper 1 O2 &4

Simile – comparing two things with like or as (as sparkling as a diamond) NOUN - a thing

Metaphor – comparing things by using is (the boy is a giant) ADJECTIVE – describes a thing

ADVERB – describes an action

Repetition – when a word / phrase is repeated throughout the text **Alliteration** – repetition of the sounds at the start of words (*Totally, Tropical, Taste*) PROPER NOUN – names of people, places, brands etc. – needs capital letter!

Onomatopoeia – words that sound like they do in real life (splash, bang, crash) VERB – an action

Assonance – repetition of vowel sounds (crying time, hop-scotch, how now brown cow)

Personification – giving human qualities to an inanimate object (the tree danced in the wind)

Practise Writing

Use Google Images to find interesting photographs to act as stimulus for writing.

Write whole thing or just planning.

Practical tips:

Annotate a picture with what you can see

Add in other senses / what else you could imagine being there

Up-level vocabulary / techniques— add more detail with a range of adjectives, similes, metaphors (use knowledge organiser)



PICTURE FROM EXAM OUESTION

Velvet carpet studded with brilliant diamonds

Night sky

Ancient buildings
tower over the

Old buildings

Frost glitters
on top of the
stalls like
shimmering
Cold hereered

frost

Fairy lights

Sounds of people chatting / music Angelic voices of the choir

Sweet meloslic ple pushing by People carols Focused shoppers charge by

People shopping

Market stalls

Delicious
aromas fill
the frosty air

GCSE English Language Working from home

This pack contains:

Guidance and terminology for each question 2 x paper 1s

2x paper 2s

You can either choose to answer specific questions that you are finding difficult in class or to answer whole past papers. You could take your responses to your English teacher to look at and get feedback. Alternatively, you could use this resource to practise reading / planning for each question.



The Da Vinci Code Paper 1

1 hour 45 minutes

1 hour - Section A (Q1-4) 45 minutes - Section B (Q5)



Past paper Questions

Shared on Google Classrooms

Pased, ADI Retirate 4 hings Chord the question - what and you being state in both ADI Chord the question - what and you being state in both ADI Chord the question - send if a look at Both ADI Chord the question - underline her gold at ADI Chord the question - underline her gold at ADI ADI Chord the question - underline her gold at ADI ADI Chord the question - underline her gold at ADI Chord the question - underline her gold at ADI Chord the question - underline her gold at ADI Chord the question - underline her gold at Market you had been and present and ADI Chord the question - passion	Tributed. 200 Controlled your organization and analyses tributated your organization and analyses tributated your organization and ordarines what you are being to the controlled your properties and and the countriols will confident or volunting to the controlled your properties are as a job you mind thanked her of the registrate to the controlled your properties are as a job you mind thanked her depart to a 20 years you mind thanked her depart to 10 years you have been you that not question to support research and expect of an always properties when the section of an always tribute, that or in longitude. It will be a sure to 20 months you would be low writing means that he is 20 years and it has writing means that he is 20 years and the writing means that he is 20 years and the writing means that he is 20 years and the area of the controlled your properties and writing means that he is 20 years and the properties and ordarines you want to writing means that he is 20 years and the properties and means the your your way the group of the controlled and properties and means the your your way the ground want of means the properties of properties and means the your your properties.	Pages LA 2 Standard standards and Ording Nations - Patrick Addition of America March 2011 (1997) (1997
Page 1.03 Analysis histories Analysis Analys	upon an obligat storic files. Les controlles storic files. Les controlles c	Resear L. Life County on white County on white Did marks content, 16 marks 5FM(2) Fins free quickly before acting Solds to the same tess of the way. Though the particular of the particul

Section A - READING	40 marks	(50% of Language paper 1). 1 hours	office the timing existance	for each constant that's 5	50 minutes to alon and write your answers and 10 min	sten for morting / checking	
List FOUR things [4 marks] 5 minutes	One	One idea per line Can quote or paraphrase		Make sure each idea links backs to what the question has asked. Check you are looking in the night part of the tost films: highlight a box around it)			
Now does the writer use language to Words 8 phrases Language features and sechaliques Sentance forms Sentance forms Sentance forms	point: evider explai Analys that h	writing, use PEEA: Accorded the question was: Choose a quete was thoose a quete was view your quote supports your paint was 12 come in on specific words and technique was been used. Describe the effects (what the you think, feel or imagina)	How does the w think about (the Technical term) Words: adjects	*Audys: Two let about a lists: - the part get the sear medi. Note does the sout inforcings made to pells, what does it make you imagine or lists knot (the connotations): Technical terminosis, less 0.5 to 8 to definitions) (through Techniques: mediplor, simile, person ficeion, sitteration) (through Techniques: mediplor, simile, person ficeion, sitteration		Sentence sterlers for enables. The enable die effect met. This creates the effect met. This use of a is offective because in	
How does the writer are structure to interest you as a reader? [12 marks] 10 minutes	point evide expla atmos	writing, use PEE: Amend the question note: reference the text inc why does the structure suggest this size by priver? What is the effect? (what does it you think, feel or imagine?	Beginning, midd sudden or gradu Expanding the fo describes breaf a an open, then as Narrowing the fo they describes as about a step, then flashbacks that he	Pages 1.0.2 Institutional International Sections and Experising residue and entire, which has desired events in which the proper page of the entire and entire and experising residue and entire and experising residue and experising residue and experision and			
To what sense do year agree with. Statement Statement		" Evaluate This is where you agree a Remamber – T for Q2/Q3 which paragraphs and	Adultys – See 27 informents "E Sacular This is where you respond to the statement in your own words explaining in detail why you spec 1 diagne. Remember — This question is worth 20 marks so you need to be writing more than for CADCS white me only it marks. And for all least 3 evaluation (analysis paragraphs and marks sure you explain your own ideas about it too				

structures Range of punctuation

Both English Language and

Literature



Write in full sentences.



Write the opening of a story about visiting a strange and unusual place

Must be: English Language **AQA**

8700/1 8700/2

English Literature **AQA** 8702/1 8702/2

Extra support in school

English Literature past paper club Tuesdays 3-4pm Mrs Hartley English Language past paper club Thursdays 3-4pm various teachers

English Language & Literature drop in / revision space - every day, passes needed

English Enrichment Thursdays 3-4pm Mrs Wardle - exploring a range of genres, themes and texts to compliment the study of English - not revision

Small group interventions with Ms Everton





Help your child revise



Duke's Secondary, 2023-24.

General advice.

- Make a timetable.
- O Create a space.
- O Have resources to hand.
- Explore different techniques.
- O Keep perspective.
- Think carefully about offering rewards.

Away from school.

- Involve friends/family members.
- O Revision during 'normal' conversation.
- Post-it notes around the house.

Healthy competition?

- O Challenge them to do better than you at a set of questions...
- O But don't win!
- o 'Eedi' for:
- Independent Learning,
- Retrieval Practice.

Higher or Foundation?

- O Higher tier grades 4 to 9.
- Foundation tier grades 1 to 5.
- O Grade 4 'Standard Pass' (grade C).
- O Grade 5 'Strong Pass' (grade C+/B-).
- O Grade 6/7/8/9 (grade B+/A/A*/A**).

Maths resources.

www.corbettmaths.com

- O Choose a video tutorial to watch.
- O Attempt some practice questions.
- O Check your answers (click purple text).

Maths resources.

www.mathsgenie.co.uk

- Watch a video tutorial (click topic name).
- O Check your knowledge organiser for relevant info.
- O Attempt the exam questions.
- O Check your answers (click Solutions).

Booklets.

- O Later this year, you will be given a revision workbook, for use at home.
- O Attempt questions from it, checking your answers every time.

Other useful websites:

www.thenational.academy

www.drfrostmaths.com

www.thirdspacelearning.com

www.onmaths.com

www.senecalearning.com

- Support.

 O Regular, concentrated practice is best.
- O Seek help if required teachers always willing to talk!
- O Contact school;
 - Maths teachers via Google Classroom
 - Maths dept. ext. 383
 - james.butler@dukes.ncea.org.uk

MATHS DEPARTMENT AFTER-SCHOOL SESSIONS, 2023.			
Session	Day & time:	Room	
Aiming for a grade 7/8/9	Monday, 3.05-4pm*	Ma2	For students going for one of the top grades.
Statistics revision.	Monday,	Ma1	For GCSE Statistics students.

3.05-4pm*

Ma1 Wednesday,

Open to anyone aiming for a 'standard pass'

Open to anyone aiming for a grade 6.

Come and do a past paper of your choice! Ask for help and enjoy a biscuit, too! ...Who says Maths isn't fun?!

(grade 4).

Aiming for a grade 6

Aiming for a grade 4

Past paper

3.05-4pm*

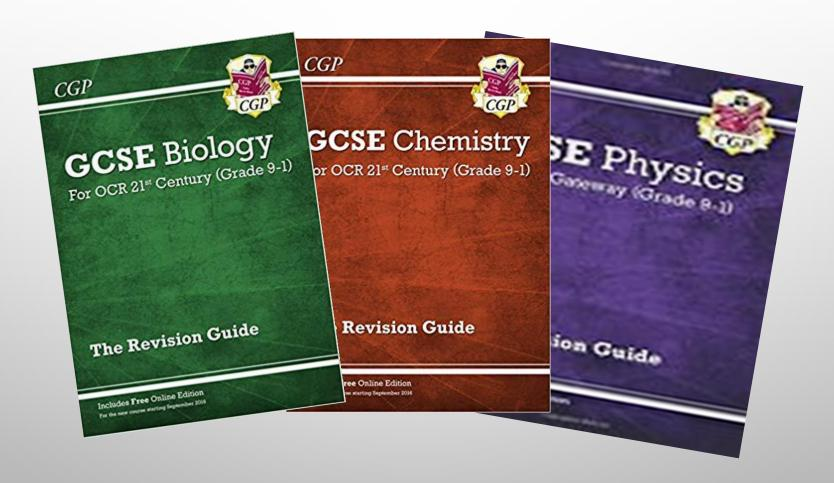
Ma6

Agood grade in Maths is not...



REVISION STRATEGIES SCIENCE

REVISION GUIDE



READ THE QUESTION!

IF YOU ARE NOT SURE THEN READ IT AGAIN

YOUR ANSWER MUST RELATE TO THE QUESTION OR YOU WON'T GET A MARK

- IF YOU'RE NOT SURE OF THE ANSWER AFTER READING THE QUESTION TWICE,
 MOVE ON AND COME BACK TO THE QUESTION
- Practise reading questions and decoding the language...

ANSWERING THE QUESTION...

 WRITE NEATLY AND CLEARLY! THE EXAMINER MIGHT NOT BE ABLE TO READ SMALL OR MESSY WRITING

• IF YOU FORGET A WORD DESCRIBE WHAT YOU'RE REFERRING TO E.G. 'HEART', WRITE 'THE ORGAN THAT PUMPS THE BLOOD'

 DON'T USE THE WORDS IT OR THEY – STATE EXACTLY WHAT YOU MEAN OR YOU MIGHT LOSE MARKS!

 <u>ALWAYS</u> GO OVER YOUR ANSWERS AT THE END – YOU MIGHT THINK OF SOMETHING ELSE FOR AN EXTRA MARK!

...Decoding the questions

STATE - SHORT ANSWER. DON'T WASTE TIME DESCRIBING OR EXPLAINING!

<u>DESCRIBE</u> – RECALL FACTS E.G. WHAT DOES IT LOOK LIKE? WHAT HAPPENS? STEP-BY-STEP

EXPLAIN - GIVE A CLEAR SCIENTIFIC REASON - LINK IT TO THE QUESTION

QUESTION INSTRUCTIONS

<u>EVALUATE</u> – USE YOUR KNOWLEDGE AND ANY INFORMATION GIVEN TO GIVE PROS AND CONS, AND MAKE A CONCLUSION (SCIENTIFIC JUSTIFICATION)

<u>SUGGEST</u> – APPLY YOUR KNOWLEDGE TO A NEW SITUATION. GIVE A SCIENTIFIC REASON

CALCULATE – USE THE NUMBERS GIVEN TO WORK OUT THE ANSWER. SHOW YOUR WORKING, YOU MIGHT GET MARKS FOR IT! ALWAYS USE THE CORRECT UNITS.

QUESTION INSTRUCTIONS

<u>COMPARE</u> – SIMILARITIES AND DIFFERENCES (MORE, LESS, INCREASE, DECREASE, WHEREAS, HOWEVER)

COMPLETE – WRITE YOUR ANSWER IN THE SPACE GIVEN

<u>USE THE INFORMATION</u> – YOU WON'T GET ANY MARKS IF YOU DON'T USE THE INFORMATION GIVEN! USE NUMBERS FROM A TABLE OR GRAPH THEN EXPLAIN THEM IT SCIENTIFICALLY

DON'T WASTE TIME AND SPACE RE-WRITING THE QUESTION

(b) Darwin was the first scientist to state that humans and other primates had common ancestors.

Many people were against Darwin's ideas at that time.

Give two reasons why they were against his ideas.

Many people were against Darwin's ideas because they were very religious and Darwin rejected God

People were strongly religious, Darwin rejected God

Looking at papers where candidates ended up with a grade 3, about 25% of candidates ran out of time!

MOST COMMON MISTAKES

NOT READING THE QUESTION PROPERLY

• NOT FINISHING THE PAPER - TIMING!

• IGNORING THE MARKING SCHEME - ALLOCATE MARKS!

• REPETITION – MAKING THE POINT MORE THAN ONCE WON'T GET YOU ANY EXTRA MARKS

MISSING PART OF A QUESTION –
 E.G. "DESCRIBE AND EXPLAIN", DON'T FORGET TO EXPLAIN!

WHY REVISE?

REVISION IS GOING OVER INFORMATION.

WHEN YOU LEARN SOMETHING NEW YOUR BRAIN MAKES A NEW CONNECTION.

IF THIS CONNECTION IS NOT FIRED AGAIN, THEN IT WILL DISAPPEAR AND YOU WILL LOSE THAT SKILL OR KNOWLEDGE.

85% MATERIAL IS FORGOTTEN AFTER 7 DAYS



AIM TO GO OVER SUBJECT MATERIAL FREQUENTLY, SO THAT REINFORCES NEW LINK IN THE BRAIN.

THE MORE FREQUENTLY MATERIAL IS REVIEWED, THE STRONGER THE LINKS WILL BE AND MORE OF THE SKILL OR KNOWLEDGE WILL BE RETAINED LONG TERM



TIPS

• WHERE:

SITTING AT A DESK IN A QUIET ROOM – NO DISTRACTIONS! GO TO THE LIBRARY IF HOME ISN'T QUIET ENOUGH.

YOUR BRAIN NEEDS TO FOCUS ON SCIENCE... NOT TV PICTURES OR SONG LYRICS. THIS ALSO MEANS THAT YOUR PHONE NEEDS TO BE ON SILENT!

• WHAT:

SET YOURSELF A SPECIFIC & REALISTIC GOAL

(E.G. I WILL REVISE EVOLUTION AND COMPLETE ONE PAST PAPER)

TIPS

•<u>HOW:</u>

DON'T AVOID DIFFICULT TOPICS!


SANDWICH THEM WITH TOPICS YOU DON'T MIND (LIKE | DIFFICULT

☐ LIKE)

•WHEN:

AS SOON AS YOU GET IN FROM SCHOOL WHEN YOU ARE NOT TIRED — IF YOU ARE TIRED YOU WILL FEEL MORE STRESSED AND FIND IT HARDER TO CONCENTRATE

ONE MARK CAN MAKE THE DIFFERENCE AND IMPROVE A GRADE!



YOUR EXAM CERTIFICATES STAY WITH YOU FOREVER

EMPLOYERS WILL ASK TO SEE YOUR

CERTIFICATES – MAKE SURE YOU GET RESULTS

YOU ARE PROUD TO PUT ON YOUR CV

ON THE DAY THINK POSITIVE AND STAY CALM!