

Homework at BGLC Years 7-11





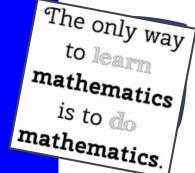
Daily Homework



Work Hard, Be Kind

Maths
Reading
Knowledge organisers






Maths

We require students to engage with 20 minutes of Maths every day,

outside of school.









Reading Homework

 At least 20 minutes of reading per weekday. Students to choose what to read, however form tutors, librarians and English staff will be happy to help with resources and recommendations.







Knowledge Organiser Homework

What is a Knowledge Organiser?

ADT Textiles Term 1/2/3

Be Kind, Work Hard



Bobbin



Spool Holder



Bobbin Cover



Presser Foot



Bobbin Holder



Pin



Needle



Snips



Shears

What are they?

A seam is a line where two pieces of fabric are sewn together in a garment or other article.

A hem is the edge of a piece of cloth or clothing which has been turned under and sewn.

Appliqué is ornamental needlework in which pieces of fabric are sewn or stuck on to a larger piece to form a picture or pattern.

A seam allowance is the area between the edge and the stitching line on two (or more) pieces of material being stitched together.



Golden Rules

The seam allowance is 15mm

When stitching fabric together using a seam you put the right (nice) sides of the fabric together

When stitching a seam you always use a straight stitch (stitch 01)

The bobbin should travel in an anticlockwise direction and through the **thread guide** at 6 o'clock, then pulling round to 9 o'clock when threading the machine



Brookvale Groby Learning Campus KNOWLEDGE ORGANISER: SPANISH



una película policiaca

Work Hard, Be Kind

Year: 9 Term: 3

¿Qué viste? What did you watch?





una película de horror





Una película de ciencia ficción una película musical

una película histórica





una película de aventuras

Una película de amor

Una comedia una película de vaqueros una película de guerra un dibujo animado









Reasons for opinions Son interesantes They are interesting Son humorosos They are humorous Son aburridos They are boring Son estimulantes They are stimulating Son informativos They are informative Son creativos They are creative Son entretenidos They are entertaining

Common mistakes to avoid: When you give your opinion on genres (tyoes) of film you have to put the film into the plural form and use the correct form of 'the' after the opinion. Don't forget to use the plural opinion too. E.g. Me gustan las películas de amor Me chiflan las comedias. The adjective then needs to agree. Me chiflan las comedias porque son Son emocionantes They are exciting humorosas.

See knowledge organiser on school topic for opinions.

	Otros verbos importantes	
٧	i	I watched
В	ebí	I drank
С	omí	I ate

¿Cuándo fuiste? When did you go?	
El sábado	On Saturday
El domingo	On Sunday
El fin de semana pasado	Last weekend
En las vacaciones	In the holidays

r – Past tense

<u>Gramma</u>
IR – TO GO
Fui– I went
Fuiste- you went
Fue-he/she/it went
Fuimos- we went
Fuisteis- You all went
Fueron- They went

This verb is an irregular verb, so it does not follow any patterns. You just have to learn these verbs by heart.

¿Dónde fuiste? Where did you go?		
Fui al Odeon.	I went to Odean.	
Fui al centro de la ciudad.	I went to the city centre.	
Fui al cine en las afueras de Leicester.	I went to the cinema on the outskirts of Leicester.	

¿Con quién fuiste? Who did you go with?	
Fui con mi familia.	I went with my family.
Fui con mis amigos.	I went with my friends.
Fui solo.	I went alone.

1.4 Making the business effective



Brookvale Groby Learning Campus—Work Hard, Be Kind KNOWLEDGE ORGANISER: GCSE Business Y10 Topic 4 Term 2

1) Liability

Liability: the legal responsibility the businesses owner has to pay its debts.

Limited Liability: There is a legal difference between the business and its owner

Unlimited Liability: There is no legal difference between the business and its owner

Unlimited Liability means the owners can lose their personal possessions if their business has debts. Limited liability reduces the risk as business debts will belong to the business, not the owner.

4) Private Limited Companies

Shares in a private limited company can only be sold if all the shareholders agree, and the opportunity to buy shares is restricted, usually to relatives and friends. Private limited companies have Ltd after their name in the UK.

Limited companies have limited liability and a separate legal identity from their shareholders, this means that the company can buy assets, make contracts and take legal action against other businesses in its own name rather than that of its owners.

Advantages

- Easy to raise finance
- Limited liability
- Continues to trade if shareholders change •
- Customers trust a 'Ltd' more than other businesses

Disadvantages

- Complex to set up
- Shareholders may disa
- Financial information is published and can be accessed by others
- Have to register through companies House

2) Sole Traders

A sole trader describes any business that is owned and controlled by one person - although they may employ workers. Individuals who provide a specialist service like plumbers, hairdressers or photographers are often sole traders.

Sole traders do not have a separate legal existence from the business. In the eyes of the law, the business and the owner are the same. As a result, the owner is personally liable for the firm's debts and may have to pay for losses made by the business out of their own pocket. This is called unlimited liability.

Advantages

Easy to set up

- Small capital investment
- means reduced start-up
- · Freedom to make decisions
- Keep all the profit

people.

Doctors, dentists and solicitors are typical examples of professionals who may go into partnership together and can benefit from shared expertise.

Advantages

Shared risk

- to the business
- on business decisions

3) Partnerships

Partnerships are businesses owned by two or more

- Partner may bring money and resources
- Someone to consult

Disadvantages

- Unlimited liability
- Have to share the profits
- Disputes can arise over decisions that have to he made

5) Franchises

A franchisor grants a licence (the franchise) to another business (the franchisee) to allow it to trade using the brand or business format.

The franchisor helps with:

- Training staff
- Setting prices
 - Choosing suppliers
- Setting wages
- Determining uniform

Advantages

Disadvantages

Long hours

Responsibility

Unlimited liability

- Brand image and reputation is already established
- Marketing and advertising costs covered by the franchise
- Existing customer base
- Support and training provided
- Higher chance of survival

Disadvantages

- The cost of the initial investment can be high
- The owner has little freedom to make decisions
- Franchisee will have to pay a fee or royalty (% of sales revenue) to the franchisor
- Restrictions on where the franchise can be set up







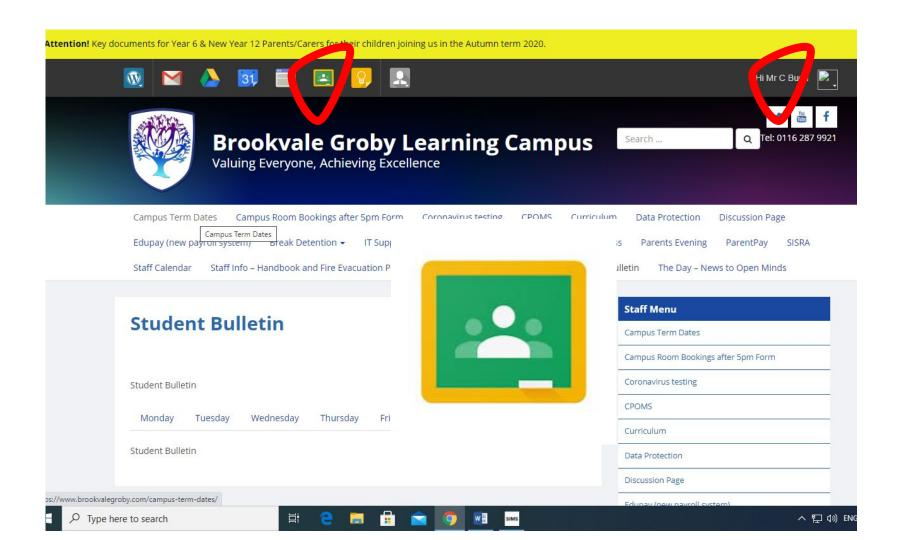
- Knowledge Organiser Homework
- At least 20 minutes of revision per weekday.
- Written notes in your organiser. Tutors will check this every Monday in tutor time.
- Actively engage with the information.
- Quizzing on the content of KOs on a weekly basis by your subject teachers.

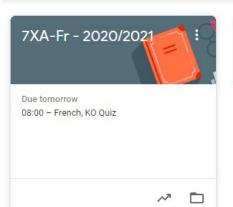




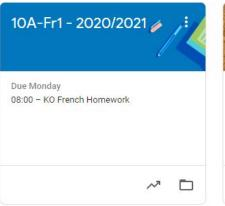
Knowledge Organiser Homework

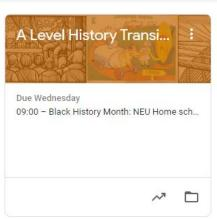
How do I access my Knowledge Organisers?



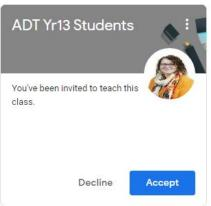


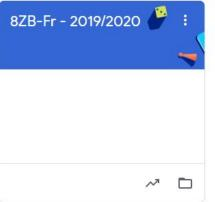


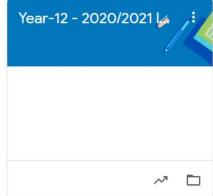















Stream



People

Marks



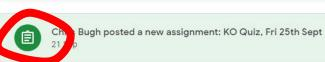
Upcoming

Due tomorrow 08:00 - KO Quiz, Fri 25th ...

View all



Share something with your class...



:

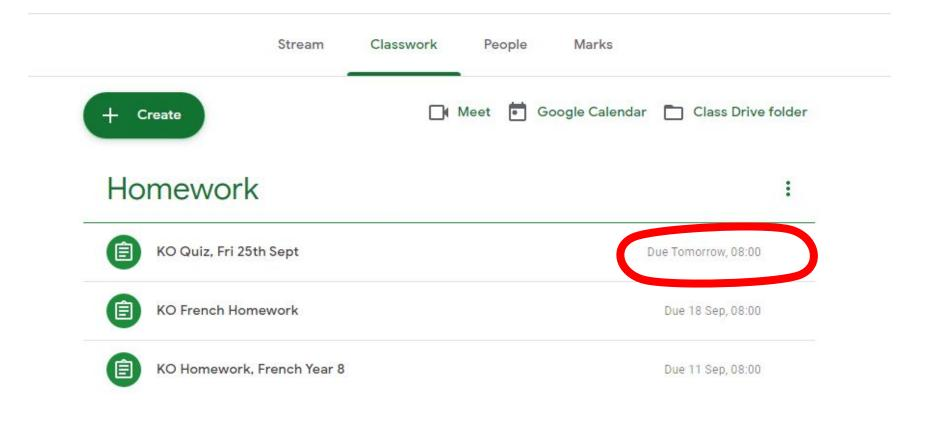


Victoria Murphy posted a new assignment: Home Learning - Week beginning 14/09/20 14 Sep



Chris Bugh posted a new assignment: KO French Homework 11 Sep

.



Instructions

Student work

Due Jul 12

Knowledge Organiser Homework Summer Term 2



Victoria Murphy May 16 (Edited May 16)

Week 34 - 3rd June 2019 - Learn all parts of être from the box titled 'Past Tense with Etre'.

Week 35 - 10th June 2019 - Learn the rules for negative past tense from the box titled 'Negatives'.

Week 36 - 17th June 2019 - Learn the time phrases numbers 11-16.

Week 37 - 24th June 2019 - Learn the time phrases numbers 17-21.

Week 38 - 1st July 2019 - Learn the present tense endings for verbs from the box titled 'Present Tense'

Daily Homework



Completing your Student Organiser...





Reading or rereading





- Look, cover, write, check
- Write questions to answer at another time
- Use the knowledge to write an extended sentence
- Create something visual



Brookvale Groby Learning Campus

Knowledge Organiser: Homework

Homework and using your Knowledge Organisers



Homework

Every school day you should be completing 20 minutes of reading, 20 minutes of Maths and 20 minutes working on your knowledge organisers. You should be studying/making notes/self-testing on at least 1 Knowledge Organiser (KO) within that 20 minutes. You are to use your student diary to show the work you have done. You need to bring your KOs and student diary with you EVERY DAY to school.

Your parents should sign your student diary every week to say you have completed your homework.

Parents should also sign off your reading and maths using the reading /maths log page at the end of each week in your student diary. These will be checked by your tutor during Monday registrations each week.

You will also be tested in your lessons on knowledge from the organisers as part of the 'Do Nows' and other assessments.

Self-testing

You can use your KOs and student diary in a number of different ways but you should not just copy from the Knowledge Organiser into your diary. Below are some possible tasks:

- Look, cover, write and check
- Ask someone to write questions for you
- Write your own challenging questions and then leave it overnight to answer them the next day
- Create mind-maps
- Create flashcards
- Put the key words into new sentences
- Mnemonics

- Draw a comic strip of a timeline
- Use the 'clock' template to divide the information into smaller sections. Then test yourself on different sections
- Give yourself spelling tests
- Definition tests
- Draw diagrams of processes
- Draw images and annotate/label them with extra information
- Do further research on the topic

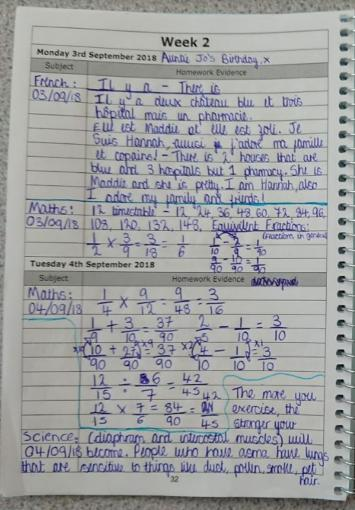
Presentation in Student Organisers

You should take pride in how you present your work in your student diaries. Self-testing should be completed in the space entitled 'Homework Evidence' and ensure that you note the subject in the space provided.

Year: 7 Term: 1 Work Hard, Be Kind

	Week 1
Wednesd	ay 9th September 2020
Subject	Homework Evidence
Maria	knowledge organisat.
Art:	Manual 1
	line, tone, Texture, Contrast, propertion,
	line, tone, Texture, Contrast, proportion,
	Disgreat should to make 30.
	Vater colours Oland Harmonious. Corripling
	Colours to Melle detail stand out.
1	out postel layer oil postel to show testure,
	enroy and movement. Bird use nearly and
	patterns to show detail and texture college
	a collition or combination of various
	th September 2020 restricts

Monday 14th Subject	Week 2
	GL Homework Evidence
Or Apara	Official name . I I
	T. L.D.
	Short and lower case letters say to
	The state of the s
10000	anot you name by solving
LILLIE CO.	and possoval or similar intoloria
	- Merrosale a semina
Smais	not writtendizon anywhere 13 y
2 bounds	L'Come te llares? 16 pars
	2. Me Mamo palla
Tunneday 15	S. Cuantos ares Hunes
THE RESIDENCE OF THE PERSON NAMED IN COLUMN 1	Homework Evidence
Subject	
Geography	Times the distance or measurement between
0.0	a places on ste map by the scale on
	V. Man
	111 - 1
	- The walk was marked in and the prunits
	2. The wests you measure in and the gravalle
	on the Scale store to be one same
	on the Scale store to be one same
	3. E.G. To proof A and point Bon son apart on a x 1.35,000 rap year. Son 25,000
	3. E. G. To proof A and point B on son apart on a + 1.25,000 rap year. Son 25,000
	3. E. G. To proof A and point B on son apart on a + 1.25,000 rap year. Son 25,000
	as the Scale part of an Scale 3. E. G. For part A and part Care Scale apart on a r 1.35,000 map year. Som 25,000 cm (1. You who need to convot the on ide a
	as the Scale part of an Scale 3. E. G. For part A and part Care Scale apart on a r 1.35,000 map year. Som 25,000 cm (1. You who need to convot the on ide a
	3. E. G. To proof A and point B on son apart on a + 1.25,000 rap year. Son 25,000
	as the Scale part of an Scale 3. E. G. For part A and part Care Scale apart on a r 1.35,000 map year. Som 25,000 cm (1. You who need to convot the on ide a
	on the Scale Dark to the one Scale 3. E. G. For proch A and print B are Scale apart on a * 1:35,000 map year. Some 25,000 cm (1) You when next to concert the on ide a magnificant that is used to market distances (in real light.)
	as the Scale part of an Scale 3. E. G. For part A and part Care Scale apart on a r 1.35,000 map year. Som 25,000 cm (1. You who need to convot the on ide a



	Week 2
Wednesday	5th September 2018
Subject	Homework Evidence
Maths: 05/09/18	using a scismometer, this detects the vibrations caused by an earthquake. The sciemanthe plots the wibrations (the strength, or magnitude.) Of the quality. BIOMAS Start (9x2)-9+3=12 Brachets () B
-	Subtraction - V13 +3
	linish
Thursday 6t	h September 2018
Subject	Homework Evidence
Geography 06/09/18	Structure of the Earth
	Mile cos

	Week 1
Friday 31st August 2018	
Subject	Homework Evidence
French	J'aime les jeux télévisés
	To deferte les informations
	feuilletons fevilletons fevilletons
Textiles	Questions to ask myselt:
	what is an applique?
	How long is a seam allowance?
cience	Carbon dioxide + ghose -> XX
	Carbon dioxide + water - S / glicose + oxygen
	guicose + oxygen
	Log for this Week: Reading and Maths Record

You are expected to do the equivalent of 20 minutes per day of Reading and Maths





Log for this Week: Reading and Maths Record

You are expected to do the equivalent of 20 minutes per day of Reading and Maths

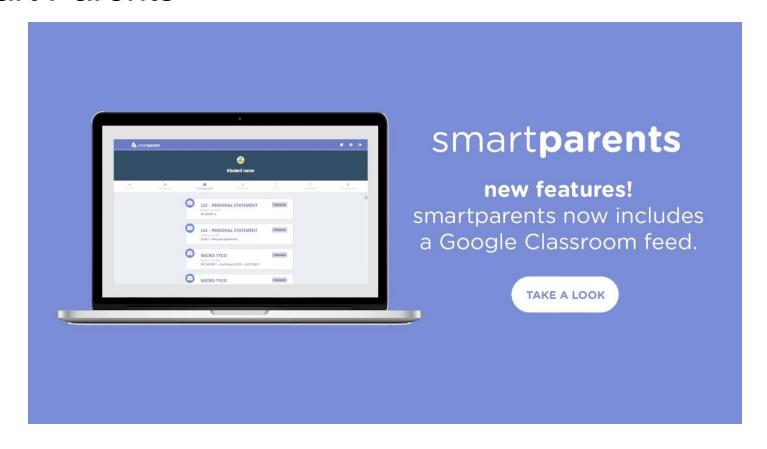
Maths Topic: Fractions Reading Book Title: Harry Potter 8 the Goblet of Fire Pages read: · Monday + Tuesday: 60-85 · simplifying fractions · Wednesday - Friday: 85-110 · equivalent fractions · Weekend: finished book · mixed numbers Parent/Carer Signature: Parent/Carer Signature: Moss # 1 Mass

English Teacher Signature:

Maths Teacher Signature:



Smart Parents

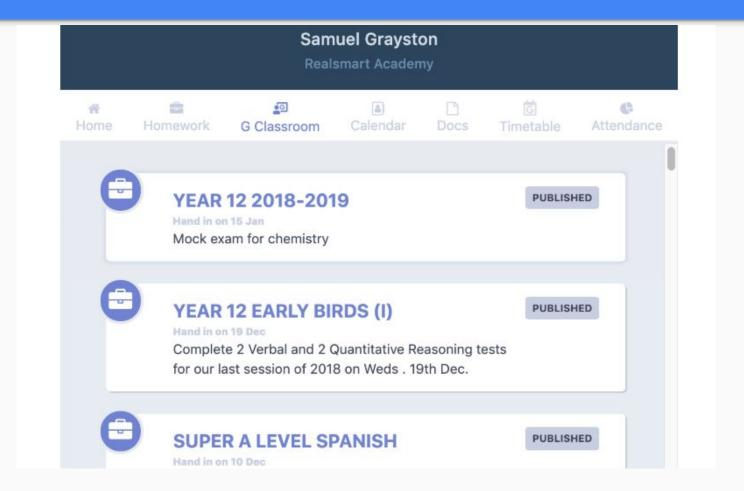


Homework - Smart Parents

- Parents issued with student user name, PIN and link to smart parents
- Parents create their own userID on smartparents website
- Associate your user ID with student username and PIN
- Login and start using the service

User guides on other aspects of using the website will be in the Docs tab.

Homework - Smart Parents



Home Learning at BGLC Years 7-11



Further questions:

Tutors or Subject Teachers

Smart Parents: Debbie Lee, dlee@brookvalegroby.com



