

English exams

Literature Paper 1 AB 13 May 2020 1hr 45mins

Literature Paper 2 ABC 21 May 2020 2hr 15mins

Language Paper 1AB 02 June 2020 1hr 45mins

Language Paper 2AB 05 June 2020 1hr 45mins

We can do it!



AQA GCSE English Literature AQA

Paper 1 40%

Paper 2 60%

Section A:

Shakespeare *Macbeth*

Section B:

19th Cent Prose

A Christmas Carol

Section A:

Modern Texts *Animal Farm*

Section B:

Anthology poetry-Power and Conflict Section C: Unseen Poetry

Total exam time: 1 hour and 45 minutes Total exam time: 2 hours and 15 minutes



AQA GCSE English Language AQA

Paper 1 50%

Paper 2 50%

Section A:

Reading
1 unseen literature fiction
text

Section B:

Writing
Descriptive or narrative
writing

Section A:

Reading
1 non-fiction and 1 literary
non-fiction text

Section B:

Writing
Writing to present a
viewpoint

Total exam time: 1 hour and 45 minutes Total exam time: 1 hour and 45 minutes

English Language Paper 1

1hr

Q1 - List implicit/ explicit information

Q2 – Analyse Language

Q3 – Analyse Structure

Q4 – Evaluate Language and structure

______45m

Q5 – Creative writing focusing on language, structure and vocabulary

English Language Paper 2

1hr

Q1 – Identify true/false information

Q2 – Summarise key ideas

Q3 – Analyse Language

Q4 – Compare language and structure

______45m

Q5 – Non-fiction writing focusing on language, structure and vocabulary

English Literature Paper

1

1hr45m

Q1 – Macbeth Analyse language, structure and context

Q2 – A Christmas
Carol
Analyse language,
structure and context

English Literature Paper 2

2h15m

Q1 – Animal Farm Analyse language, structure and context

Q2 – Comparative poetry
Analyse language, structure and context

Q3 – Unseen poetry Analyse language, structure


Q4 – Unseen poetry Compare language, structure Complete practice GCSE essays as part of your independent revision. As always, these can be found on the student drives.



Revise the Vocabulary lists to increase your marks.



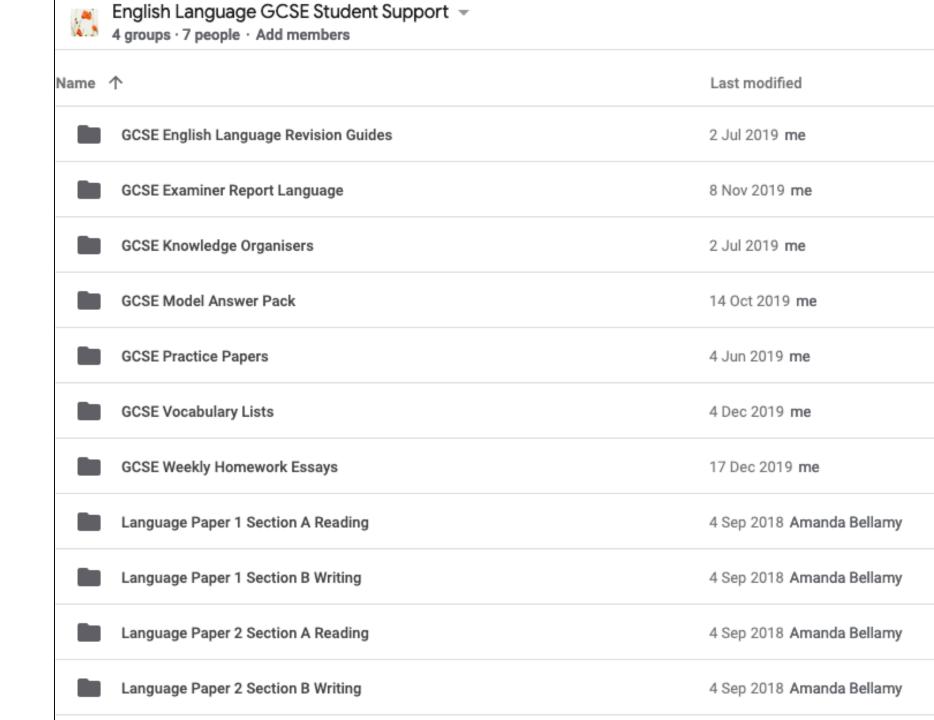
Revise your paper specific Knowledge Organiser



Use YouTube resources to fill in any knowledge gaps. Some examples include the English specific challenges from Mr Salles Teaches English & Mr Bruff.



Look through the
English
Language/Literatur
e GCSE Student
Support Google
Drives for model
answers and
activities.



Read through the Paper specific revision guides stored on Student Support Google Drive.

English Literature GCSE Student Support > GCSE Literature Revision Guides -									
Name ↑	Last modified File size								
A CHRISTMAS CAROL	1 Dec 2018 Amanda Bellamy —								
ANIMAL FARM	1 Dec 2018 Amanda Bellamy —								
MACBETH	1 Dec 2018 Amanda Bellamy —								
POETRY	1 Dec 2018 Amanda Bellamy —								

Read through the
English
Literature/Language
Model Answer Booklet,
examine the 'good' and
'excellent' model
answers and compare
them to your own
writing

CONTENTS

ENGLISH LANGUAGE Paper 1 Insert

Question 1 + model answers

Question 2 + model answers

Question 3 + model answers

Question 4 + model answers

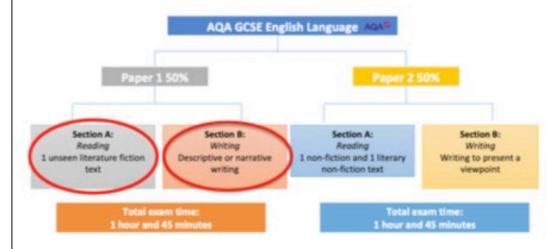
Question 5 + model answers



Model Answer Pack

English Language Paper 1

Section A + B



Read regularly in line with the school 20/20/20 system. Good writers are also regular readers.



Day	9:00 - 10:00	10:00 - 11:00	11:00 - 12:00	12:00 - 1:00	1:00 - 2:35	2:35 – 4:00 (Revision / Intervention)	4:00 - 5:00	5:00 - 6:00	6:00 – 7:00	7:00 – 8:00	8:00 - 9:00	9:00 - 10:00
Monday				<u></u>	Ó							
Tuesday												
Wednesda y		2										
Thursday		D										
Friday												
Saturday												

Day	8:30 - 10:00	10:00	11:00 -	12:00 - 1:00	1:00 - 2:35	2:35 - 4:00	4:00 - 5:00	5:00 - 6:00	6:00 - 7:00	7:00 - 8:00	8:00 - 9:00	9:00 - 10:00
	20.00	11:00	12:00			(Revision / Intervention)						
Monday					4	English	RE	Brea k	Music	English	Relax	Relax
Tuesday						Scienc e	Brea k	Brea k	Maths	Geography	Relax	Relax
Wednesda y	1		Ò			Brea k	Geography	English	Brea k	Maths	Music	Relax
Thursday	5					Maths	Scienc e	Break	Business Studies	Relax	Relax	Relax
Friday						Play footbal l	Brea k	English	Brea k	Maths	Business Studies	Relax
Saturday	Scienc	Maths	Geography	Scienc	Footbal	Footbal	Footbal	Footbal	Relax	Relax	Relax	Relax

Pomodoro Technique

The **Pomodoro Technique** is a time management. The technique uses a timer to break down work into intervals, traditionally 25 minutes in length, separated by short breaks.



There are six steps in the technique:

- 1. Decide on the task to be done.
- 2. Set the pomodoro timer (traditionally to 25 minutes).[1]
- 3. Work on the task until the timer rings.
- 4. After the timer rings, put a checkmark on a piece of paper. [5]
- 5. If you have fewer than four checkmarks, take a short break (3-5 minutes), then go to step 2.
- 6.After four pomodoros, take a longer break (15-30 minutes), reset your checkmark count to zero, then go to step 1.

Healthy Body, Healthy Mind

- Encourage healthy eating, especially brain foods like fish and super foods such as;
 bananas, broccoli, carrots, mangoes and salmon.
- Remind them about the importance of drinking water.
- Make sure they eat breakfast. (If you have not eaten by 10.30am you have the reaction speed of a 70 year old!)
- Take breaks, but no computer games, between revision, only physical exercise.
- Ensure they get adequate sleep. They need to be in bed no later than 10.30pm.





We can do it!

