

## **SEND Learning from Home 2020 - Week 5**

## Listening/Memory Skills


Do you think the joke is funny your adult is telling you? Knock-knock jokes are the best to introduce first because of their structure. Encourage your child to take part in the knock-knock jokes. Can you help them tell the jokes to other people in your house?

Person 1: Knock-knock. **Person 2:** Who's there? Person 1: Atch. Person 2: Atch who? Person 1: Bless you

Person 1: Knock-knock. **Person 2:** Who's there? Person 1: Boo. Person 2: Boo who? **Person 1:** Don't cry, it's just me

**Q:** What kind of dinosaur loves to sleep? A: A stega-snore-us.

## Spot the difference

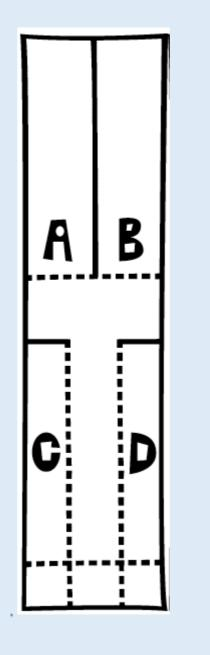


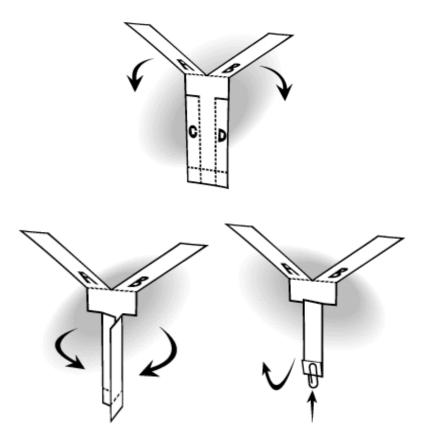
There are 5 differences to spot. Can you find them?





Use everyday paper: an adult hand length and 3 adult fingers wide. Cut on the solid lines and fold on the dotted lines. You will need a paper clip.





hand and watch it spin

A good youtube link to watch the children dropping the spinning helicopters at the beginning of the lesson. You don't need to watch the rest of the lesson.

https://youtu.be/sEz6HmIY6Wg





## **Fine Motor Skills**

Can you make a spinning paper helicopter with support?

Now let your spinning helicopter drop from your