Colourful Charts

To interpret and construct simple pictograms, tally charts, block diagrams and simple tables.

Colour to complete the pictogram and block diagram.

Favourite Colours in Class 2

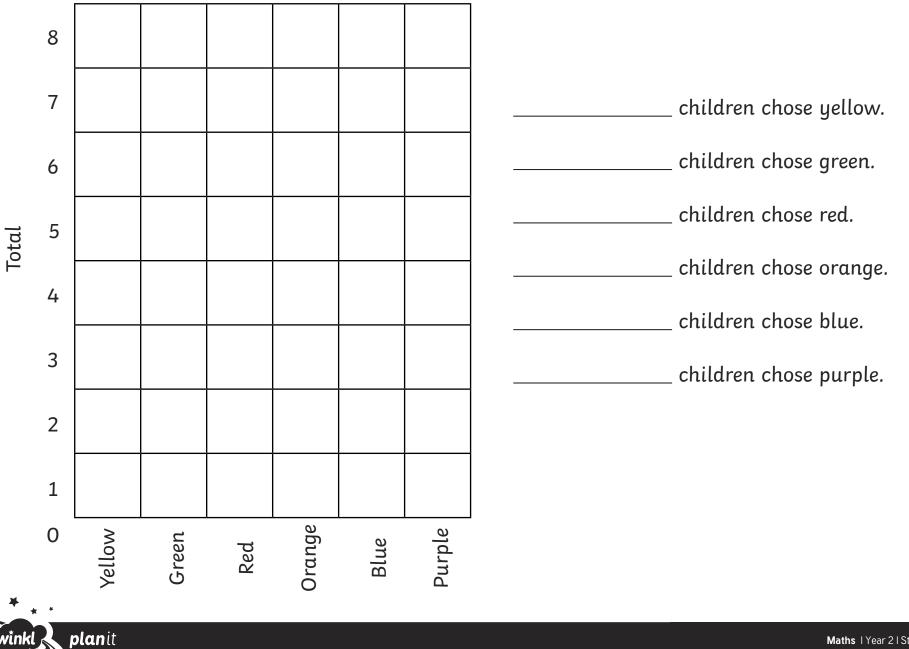
| Yellow | \bigcirc |
|--------|------------|------------|------------|------------|------------|------------|------------|------------|
| Green | \bigcirc |
| Red | \bigcirc |
| Orange | \bigcirc |
| Blue | \bigcirc |
| Purple | \bigcirc |

= 1 child

Yellow	Green	Red	Orange	Blue	Purple
JHT I			IHI	JHT	



Favourite Colours in Class 2

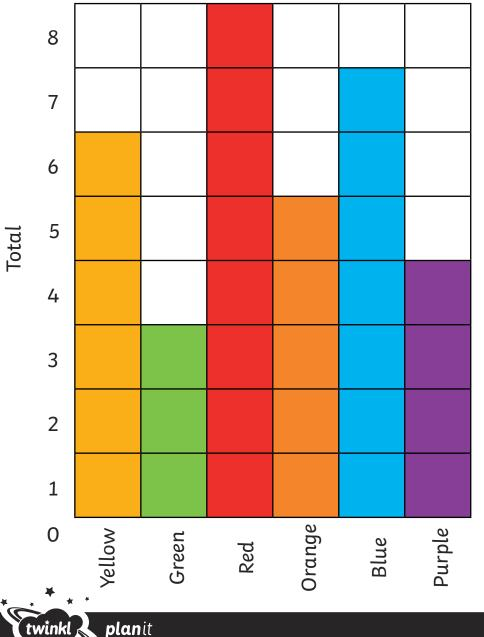



visit twinkl.com

Maths | Year 2 | Statistics | Colourful Charts

Colourful Charts Answers

Favourite Colours in Class 2





6 children chose yellow.

3 children chose green.

8 children chose red.

s children chose orange.

7 children chose blue.

4 children chose purple.

visit twinkl.com



Colourful Charts

To interpret and construct simple pictograms, tally charts, block diagrams and simple tables.

Colour to complete the pictogram and block diagram.

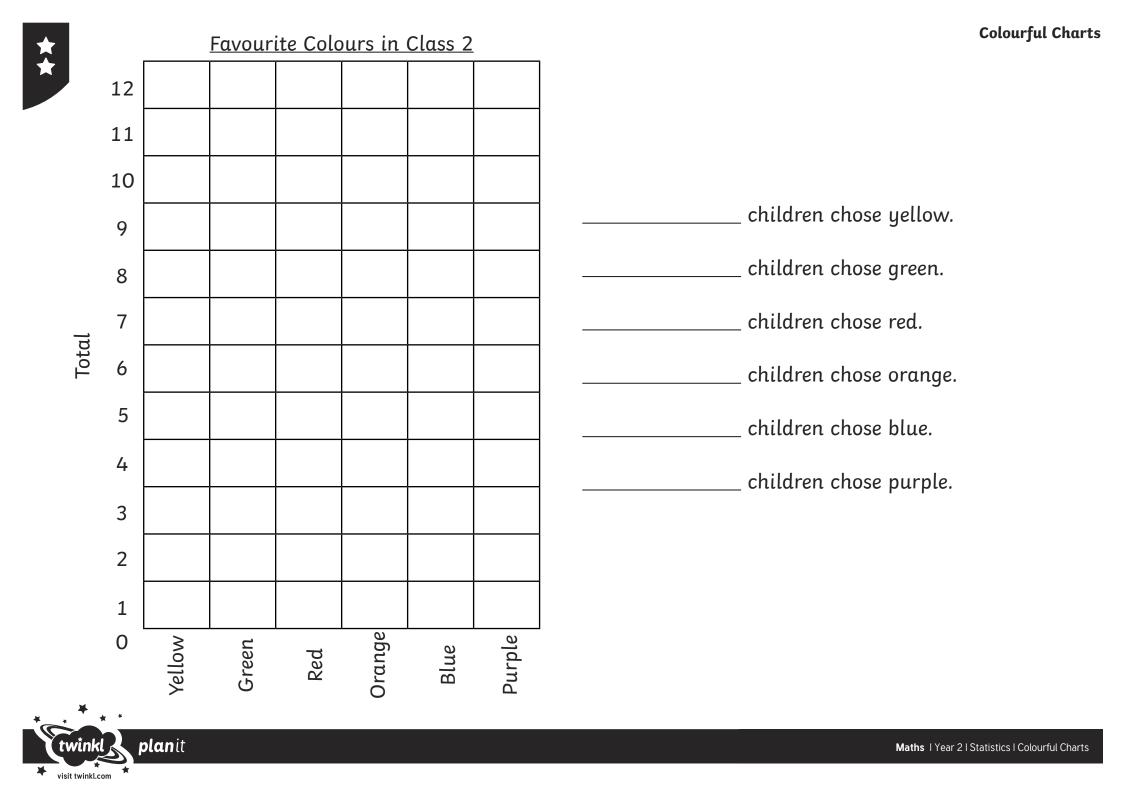
Yellow	$\bigcirc \bigcirc $
Green	$\bigcirc \bigcirc $
Red	$\bigcirc \bigcirc $
Orange	$\bigcirc \bigcirc $
Blue	$\bigcirc \bigcirc $
Purple	$\bigcirc \bigcirc $

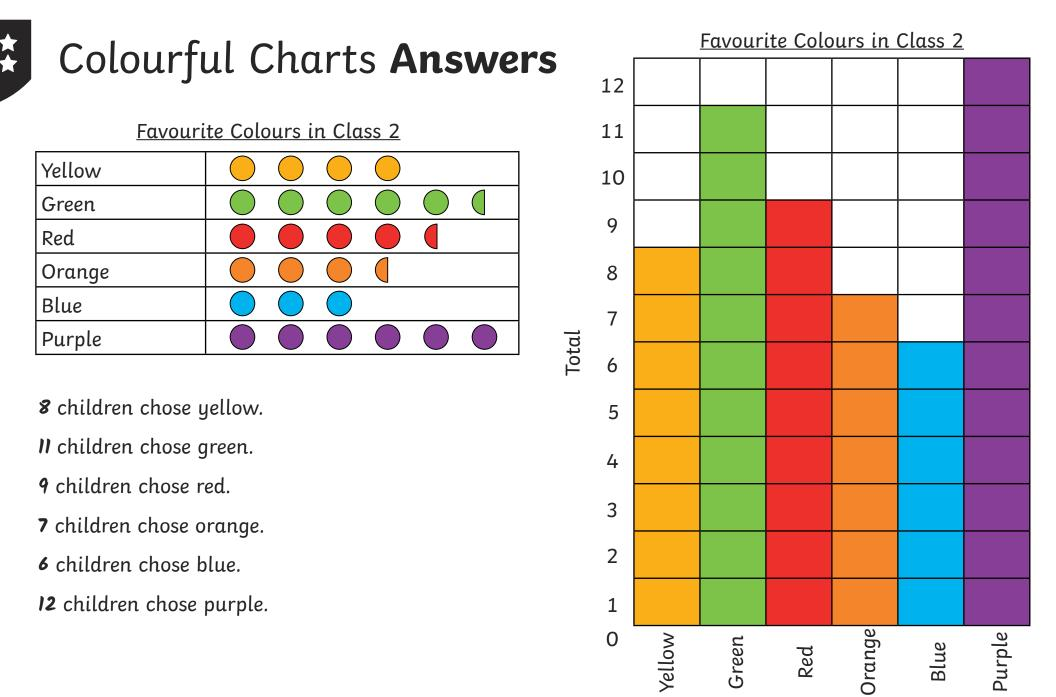
Favourite Colours in Class 2

🔵 = 2 children

Yellow	Green	Red	Orange	Blue	Purple
			III II	IIII I	











Colourful Charts

To interpret and construct simple pictograms, tally charts, block diagrams and simple tables.

Colour to complete the pictogram and block diagram.

Favourite Colours in Class 2

Yellow	$\bigcirc \bigcirc $
Green	$\bigcirc \bigcirc $
Red	$\bigcirc \bigcirc $
Orange	$\bigcirc \bigcirc $
Blue	$\bigcirc \bigcirc $
Purple	$\bigcirc \bigcirc $
Pink	$\bigcirc \bigcirc $

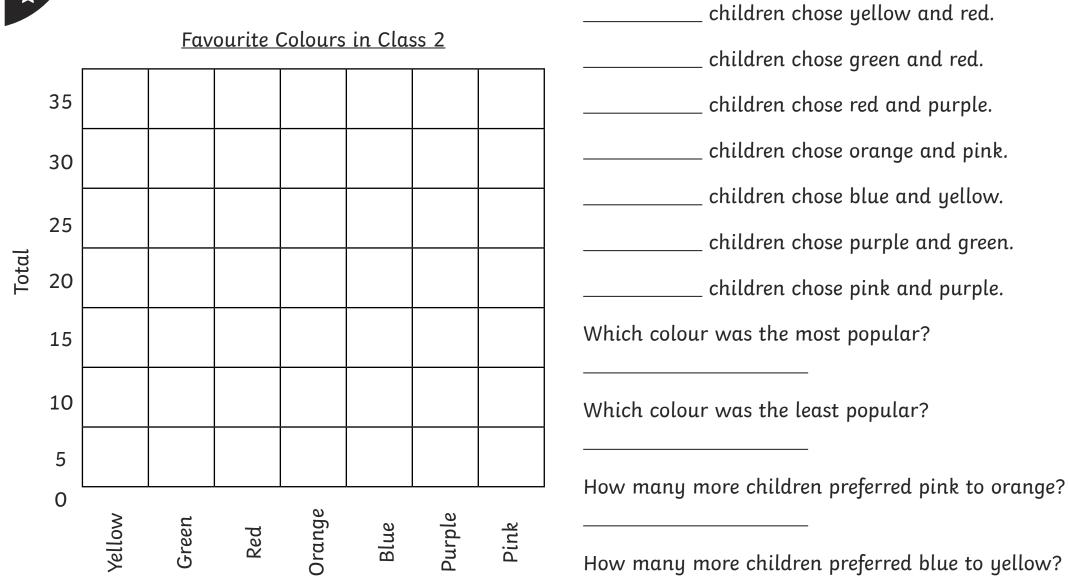
🔵 = 5 children

Yellow	Green	Red	Orange	Blue	Purple	Pink
HI HI	IHT IHT IHT	IHT	IHI		IHT IHT	IHI IHI IHI IHI
				Hł,		



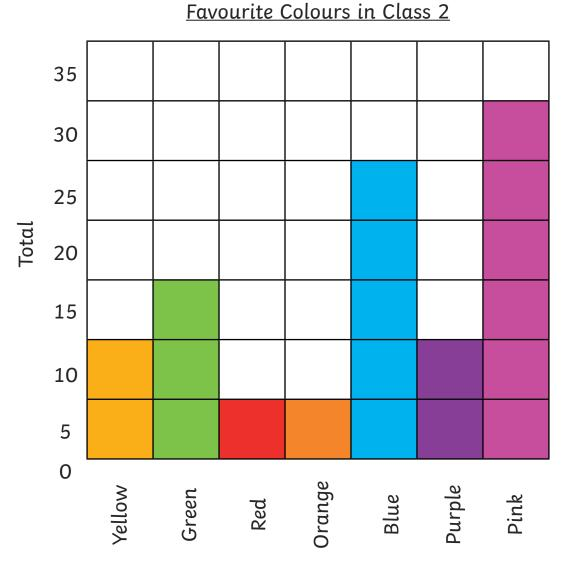


planit



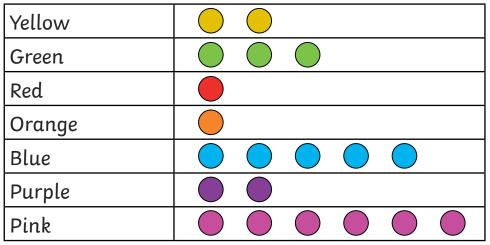


Colourful Charts Answers



planit

Favourite Colours in Class 2



15 children chose yellow and red.
20 children chose green and red.
15 children chose red and purple.
35 children chose orange and pink.
35 children chose blue and yellow.
25 children chose purple and green.
40 children chose pink and purple.
Which colour was the most popular? *pink*Which colour was the least favourite? *red and orange*How many more children preferred pink to orange? 20
How many more children preferred blue to yellow? 15