

# **Year 6 Learning from Home Wednesday 24<sup>th</sup> February**



Your Google Classroom guiz will be uploaded at 9am. Please remember to upload your work at the end of the day too ©

## 9.00am - 10.00am Reading Reading Plus School code: rpadela

LO: I understand 80% of the book I am reading.

reading 🅟 plus

07/01/21

09:40

20min

190

5/5

User ID: 848 598 0208

Ready Steady Read

READING CHART

- \*Find a quiet space where you can stay focussed
- \*Aim for 80% or more sometimes books are hard and you get an orange or red score, this is ok
- \*Use your re-reads to refer back to the text even if you think you know the answer for those trickier questions/ the last 5...this will certainly improve your comprehension
- \*Ask your teacher to change your speed to make it slower/faster if you need to

Most importantly...enjoy reading @

How many books will you read this week?

Remember, you should read at least 5 books and 1 vocabulary per week ©

## Click on the link to join the live **Zoom** lesson at **10:00am**: https://zoom.us/j/8485980208?pwd=WGt5S2dZdlpQK2lyZXBaQlErbDRmQT09

LO: I can recognise the subject, verb and object in a sentence.

Now complete today's follow up work from this lesson.

A subject is the person or thing doing the verb. An object has something done to it. Let's see how you get on with these questions about subjects and objects.

1) Underline the subject in each of the sentences below.

The stag stood on top of the hill. He tells a lot of great jokes.

Martin gave Danielle a kiss. Filip and Tom are in Greece.

A spaceship flew around the Earth. The police officer frowned.

The weather seems to be improving.

My dog chased Atul's cat.

Write these sentences and label the subject (S), verb (V) and object (O).

Password: year6

Verb, Subject, Object	
Label the boxes with V (verb), and S (subject) and O (object) to show the parts of the sentence.	
The puppy chewed the squeaky toy.	The group enjoyed the show.
The girl sang her song loudly.	The play was held at the school.
Josh played football.	Simon ate blackberries.
The boat sailed across the sea.	Emily drew a picture.

- 1. I eat the food.
- 2. Anton slowly moves the fork to his mouth.
- 3. The enthusiastic violinists sway in unison.
- 4. Colette sharpens the knives.

Ext: Write some of your own sentences about Ratatouille. Underline the object and subject.



## **Year 6 Learning from Home Wednesday 24th February**

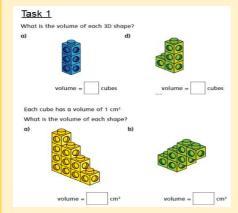


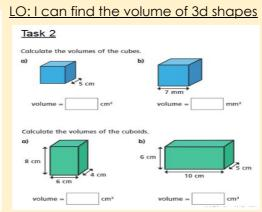
Here is your home learning for today. You can email any questions or photos of your work to year6@adelaide.het.academy

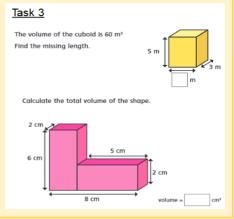
## 11.20am - 12.20pm Maths Click on the link to join the live 200m lesson at 11.20am. https://zoom.us/j/93918333962?pwd=cmVWZUx2NWxqMkx5cXFHM0VTK1Njdz09

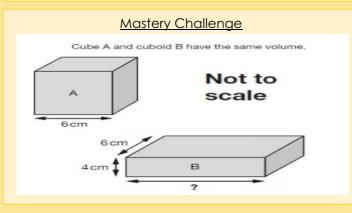
Click on the link to join the live **Zoom** lesson at **11:20am**:

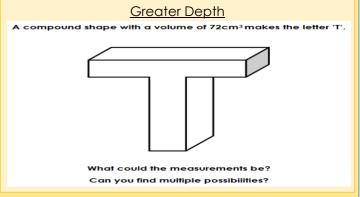
User ID: 939 1833 3962 Password: year6











Remember to play TT Rockstars for at least 5 minutes per day...this week we have a tournament with Year 4!



### 1.40pm - 2.40pm Science

Click on the link to join the live **Zoom** lesson at **1:40pm**:

https://zoom.us/j/8485980208?pwd=WGt5S2dZdlpQK2IyZXBaQlErbDRmQT09

User ID: 848 598 0208

Password: year6

Now complete today's follow up work from this lesson.

LO: I know how humans have changed over time (evolved). Describe changes in the human body that you notice. Can you give reasons for some of these changes?



Australopithecus



Homo habilis



Homo erectus



Homo neanderthalensis



Homo sapiens

Science Challenge -Explain why humans have less body hair in modern day times. Can you also explain why the human spine is straighter?

#### Other messages for today

Use Google Classroom to ask us any questions about your home learning, we are here to help you as much as we can! There will be a quiz at 9am each day. At the end of the day there will be a Google assignment for you to upload pictures of your home learning - we love looking at your home learning every day so please make sure that you do send photographs in ©

