




CLARE LAN






Blaize Year 13: Sketchbook pages exploring buildings and graffiti



Blaize Year 13: Sketchbook pages exploring buildings and graffiti



Disha

Year 10: Surfaces (Sue Hotchkis artist study)

See Holchkis has won away such as the Mourant Artist of the year rise. and her work has been featural in Fiber Art Now magazines as well as the book Tatiled The Art of Mankind. She has a passion for tarbore, surface and space which lead her create fascinating and abstract pieces. The artist has made this work by using toxiles techniques and

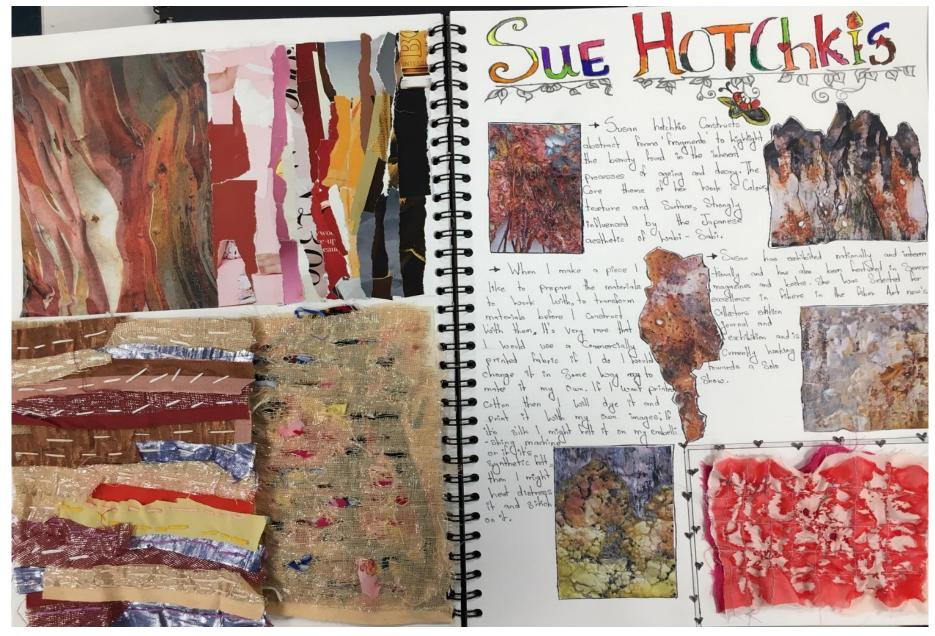
faibrie pieces as well as using ter trans corcus and occonnetric shapes such as arches (rdes). The important park of this such is to blend the opposite colours and to add different terror to it. Sue Halchka uses sticks which blend in with the faibrie and mostly uses dark middle colours was such as dark blue. The work is about Unique abstract and deay when the surrounding landseppe, other or nume. The work is really early, subtle gennettical balanced and organic. Hotchkie is nearly infloenced by her environment and was travelled widely, durans taking Photographs she days or hard peints closin then she employed screen pentug and discharge printing to Execute a farther layer. I don inquired and motional percents the explores






Dinal

Year 10: Surfaces (Sue Hotchkis artist study)



Vandna

Year 10: Surfaces (Sue Hotchkis artist study)



Divya

Year 10: Surfaces (Sue Hotchkis artist study) Swati





the Horthkis work is absended from fragments' to highlight the beausy lisurd in the process of ageing and alexay. The theme of the work is colour (termin, and Surface. The work is influenced by the sagances assingetic of Wabi-Sabi. The is interested in natural elements and the man-mods, that results from excisen and twoman use. She Horthkis make her work recording marks and surface of two that she find in the process of breaking dawn, ephennial. She Horthkis works are with pint and Stirch, marks, tertures and the images.

> Sue Hotchkis make her work using modern metho fipped, burn and dyed. The work is revolve organically, built up with layers of print, cloth, popul, and Skilloh into three demonstrond albertacts isom that newls between object and inage, the create a bright usual and facile landscapes of form and kensue. Sue Hotchkis savid scoring in and topping seeking, provide with colours and tones. Hotchkis passion is is for terture jourace and Sticked albeat pieces the iscinating and Sticked albeat pieces the is her create factorating and Sticked albeat pieces the is her create factorating and Sticked albeat pieces the is her analytic worlds ig her envoymented and hors the world widdy addage always taking pinese can take anything too

a few days to many menths to complete. She employs saven printing and discharge printing to create a

Year 10: Surfaces (Heat Gun) Aninha





Swati



Krupang

Year 10: Surfaces of Bark (fabric and paper collage)

Chirag



