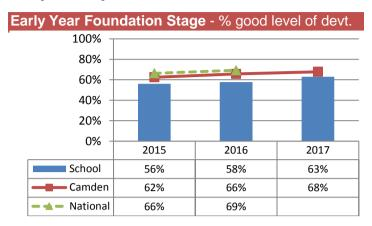
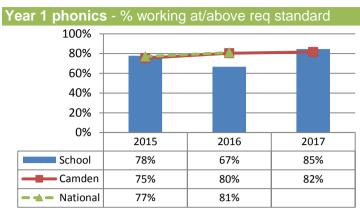
## 2016-17 Primary school summary

## **Holy Trinity NW3**

19th July 2017

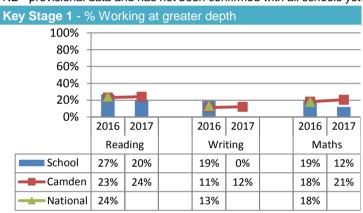


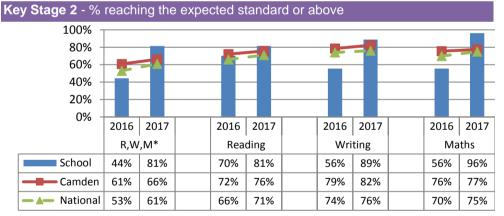




NB - provisional data and has not been confirmed with all schools yet.

Key Stage 1 - °	% wor	king a	at the	expe	cted s	tandard	d or a	above
100% -								
80% -								
60% -								_
40% -								_
20% -								_
0% -								
	2016	2017		2016	2017		2016	2017
	Reading			Writing			Maths	
School	58%	80%		42%	56%		58%	68%
<b>——</b> Camden	75%	74%		66%	67%		74%	75%
National	74%			64%			73%	





2017 school + Camden KS2 analysis excludes provisional discounting.

2017 national results do not exclude discounting.

<sup>\*</sup> combined measure - scaled score of 100 or more in reading and maths tests, and at least 'working at expected' for writing teacher assessments.

