


## Welcome to Year 2

Miss Lloyd and Miss Holden





### The Year 2 team:

- 2L: Miss Lloyd, English co-ordinator and Assistant Head - KS1 leader
- · 2H: Miss Holden
- · Mrs Caplan
- · Miss Williams
- Mrs Amiry
- · Miss Medha

## General Information

- Punctuality and attendance: children can come in from 8.30; register is taken at 8.55. Lessons start at 9am.
- School dinners: all KS1 children are entitled to a free midday meal. Please let the office know if you are providing a packed lunch for your child. 2 weeks' notice needed if changing.
- Acorns after school club every evening, 3.15 5.30.
- Breakfast club every morning 8am 8.30.

## <u>Uniform</u>

- Grey trousers, skirt or pinafore dress
- · White polo shirt
- Red Woodcroft sweatshirt or plain red jumper/cardigan
- · Red and white gingham dress
- Grey or black socks
- · Grey, red, black or white tights
- · Grey, red, black or white head coverings
- · Grey, red, black or white hair ties
- · Black school shoes, NOT trainers
- · Jewellery stud ear-rings only

## PE Kit

#### A FULL PE uniform should include



- Plain white t-shirt
- Plain navy shorts
- Trainers that are below the ankle

No high top trainers or plimsolls



- Plain navy blue jumper (no hoodies/zips)
- Plain navy blue joggers

No hoodies or zips (for safety) and please avoid branded items

# Other Equipment

- · Refillable water bottle taken home each day
- Pencil case, containing HB pencil, pencil sharpener, coloured pencils, rubber, glue stick
- Book bag. We prefer these to backpacks as storage is an issue.

### Timetable:

- Reading books are changed on Tuesdays and Fridays
- PE days: Tuesdays
   2nd half term (Nov/Dec;Feb/March;June/July): also Fridays

The children should come to school in their PE kits.

- Spelling tests: Fridays
- · Times tables tests to start from November

# End of day routines

- When child sees person collecting him/her, he/she should tell the teacher who will wave goodbye to them.
- Teacher will then acknowledge child and parent to confirm child has left.
- If you wish to speak to your child's teacher, please wait until the rest of the children have left before doing so.
- If someone new is picking up your child, please let the school know.

# **Topics**

### Autumn Term, 1st half:

Science: Living Things and their Habitats

Geography: Continents and Oceans

### Autumn Term, 2nd half:

Science: Everyday Materials

History: The First World War



# **Topics**

### Spring Term, 1st half:

Science: Habitats Around the World

Geography: Australia

### Spring Term, 2nd half:

Science: Animals including humans: Growth

History: The Great Fire of London



# **Topics**

### Summer Term, 1st half:

Science: Plants: Growth and Care

Geography: Scotland

### Summer Term, 2nd half:

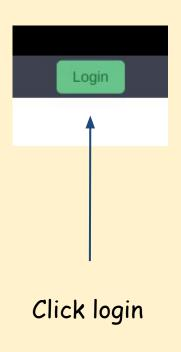
Science: Diet and Health

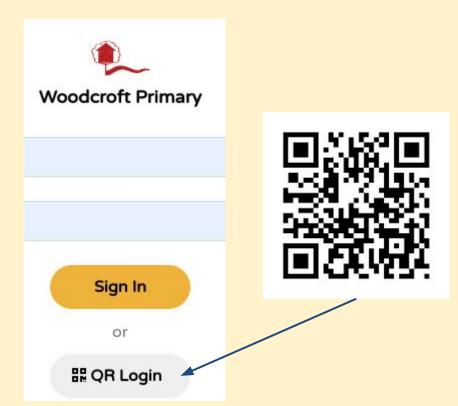
History: Florence Nightingale

and the history of nursing



## Woodcroft website



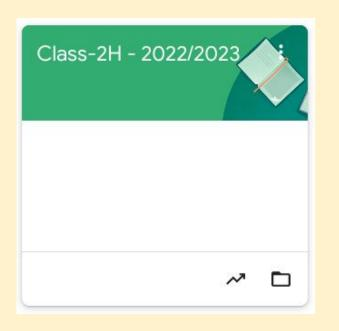



Click QR login and scan QR code

OR type in username and password instead

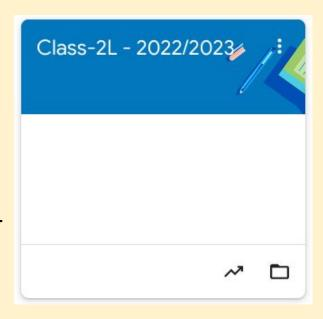
## Homework

- Online on Google classroom
- · Set on Fridays return by Thursday evening
- Includes an English, and a maths assignment, plus one from another curriculum area
- Reinforces what we have done in class that week
- · Weekly schedule is also posted here





Login directly from Woodcroft website - no separate login



# Spellings

- Spellings will be set weekly on Google classrooms
- Based on the spelling rules we have studied in class that week or 'common exception words' (frequently used words that don't follow a spelling pattern)
- Use the 'Look, say, cover, write, check' method.

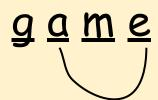
# Spellings

Use the Look, Say, Cover, Write, Check method.

played	Spain	make	great	break
spray	brain	game	with	here

<u>Look</u> at the word, concentrating on the 'tricky' part of the word. <u>Say</u> the word out loud then <u>cover</u> it up. <u>Write</u> the word then <u>check</u> if it's correct. Repeat until you can write the word perfectly!

Spain



w i th

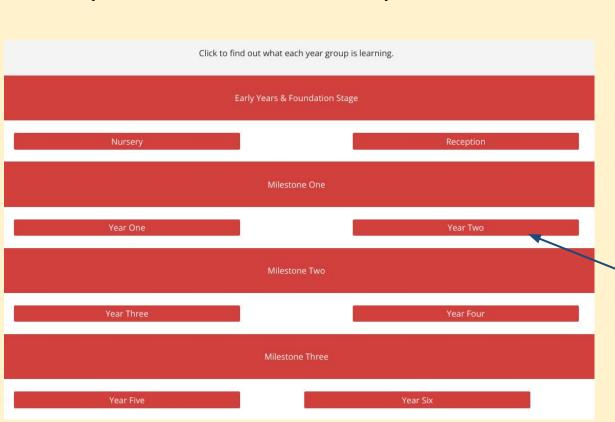
### Times tables

- Learn the 2, 5, 10 x tables
- · Also work on 3 x table
- First multiplication unit is November
- · From then, times tables tests will be weekly
- Times Tables Rock Stars (TTRS) to reinforce them
- · Login: inside front cover of home link books



## Treehouse

 Login into Woodcroft homepage (earlier instructions)





#### The Treehouse

Logged in users can click on the Treehouse logo below to visit our school learning portal.

> Click on Treehouse logo, then choose Year 2.

# Treehouse

Welcome to Year Two's Geography Page!

CONTINENTS AND OCEANS

Knowledge Organiser

Videos and Powerpoints

**Vocabulary** 

Australia

Key Vocabulary

Useful Videos

**Useful Links** 

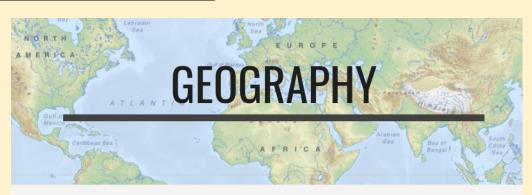
<u>Powerpoints</u>

Scotland

Knowledge Organisers

<u>Vocabulary</u>

**Videos** 



WELCOME TO YEAR TWO'S GEOGRAPHY PAGE!

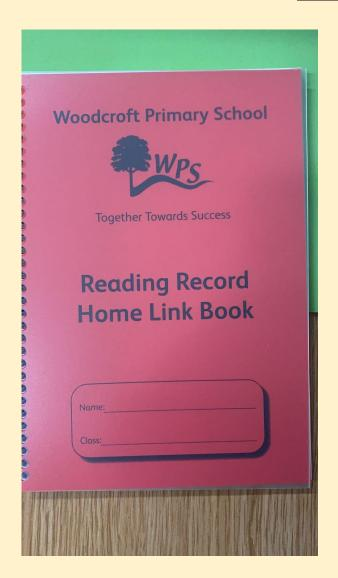
Information and resources for our topics and curriculum.





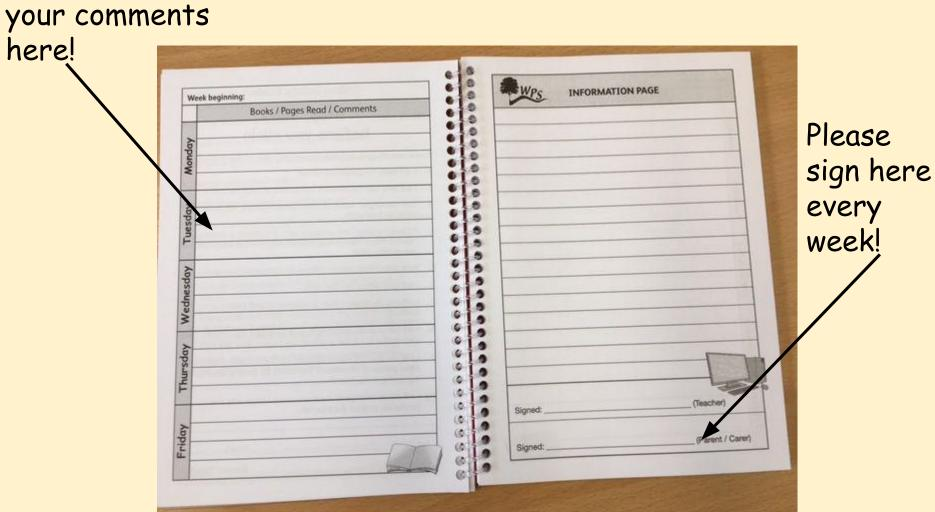
# Reading

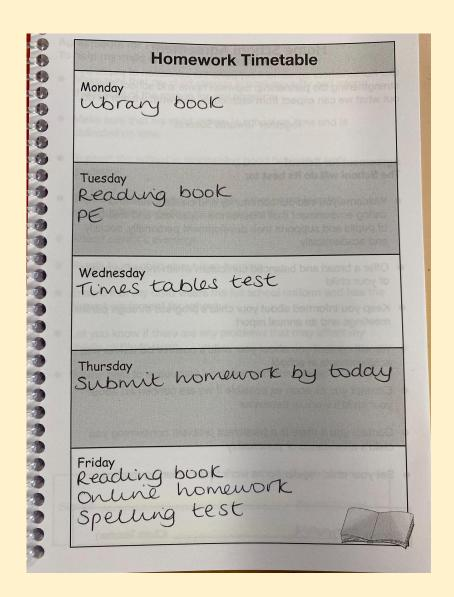
- Reading at home: every night for 15 minutes.
- Discuss the story/book: what has happened? Why do you think X behaved like that? Which words describe the wolf? etc
- Reading TO your child is also important.
- Encourage reading of other materials, not just books from school.
- · Reading books are changed on Tuesdays and Fridays.
- Reading record: please make a comment on how well the child has read/ if they enjoyed it/ what page they read up to etc. Children can also write a comment!



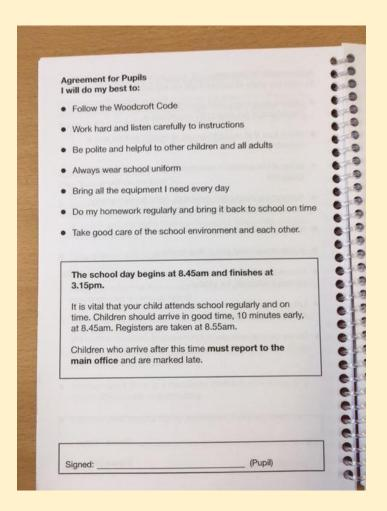
- Used as communication between home and school.
- Titles of reading books are written in this book.
- Encourage comments on the child's reading - child or adult can write these.

Book titles: write your comments

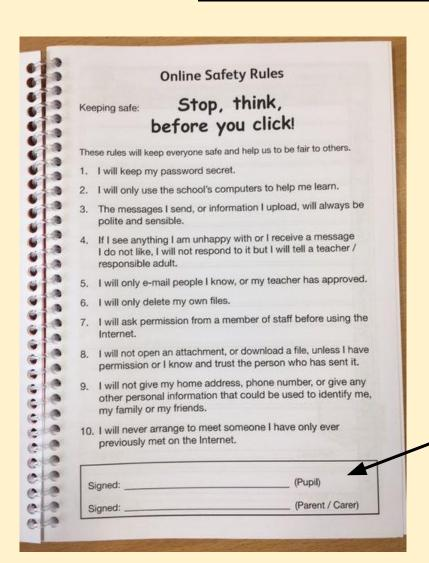




First page of home link book - information about homework, spelling and times tables tests



	ements for Parents elp my child at school I will do my best to:		
	ake sure that my child attends school regularly and inform e school of the reason for any absence		
	Make sure that my child arrives in school on time and is collected on time		
	apport the school in maintaining good behaviour and scipline		
• St	apport my child with homework, other home learning opportunities and listen to my child read		
• At	tend parent's evenings		
<ul> <li>To</li> </ul>	talk to my child about their learning		
• En	sure that my child wears the full school uniform and has the rrect equipment for school		
	t you know if there are any problems that may affect my ild's ability to learn		
	my best to encourage kindness and consideration in my ild.		
	AT years for most spread to the acroy was a positive and the street of t		
Signo	ed: (Parent / Carer)		
	(Please print)		



Please also sign the online safety rules.

## National Curriculum and Expectations

### Reading:

- Read with expression, taking note of punctuation
- Talk about the characters/what has happened/what might happen
- Find information and clues in text to support these
- Self-correct
- Blend sounds to read words not instantly recognised
- Deeper understanding inference a major focus of the new tests and curriculum

### Writing:

- Use full stops and capital letters, question marks, commas in lists, exclamation marks
- Use knowledge of spelling patterns to spell unknown words
- Use connectives and, but, because, or, if, when, that to write compound sentences
- Use adjectives to describe nouns (noun phrases)
- Change words by adding suffixes and prefixes
- Write in complete sentences for a variety of purposes
- Handwriting: children will learn to join in Year 2

# Grammar and punctuation:

- · Nouns, adjectives, adverbs
- Sentence types: statement, question, exclamation, command
- Present and past tenses
- Capital letters, full stops, question marks, exclamation marks, commas in lists
- Apostrophes for contractions (eg. can't) and possession (eg. the dog's bone)

### Maths:

- Add and subtract confidently
- Know the 2, 3, 5 and 10 times tables
- Be able to share into equal groups & use ÷ sign
- Add 10 to or subtract 10 from any given number
- · Understand place value: hundreds, tens and ones
- Work with numbers up to 1,000
- Understand fractions  $-\frac{1}{2}$ ,  $\frac{1}{4}$ ,  $\frac{3}{4}$ , 1/3
- Measure using standard measures: cm, m, kg, gm, litres, millilitres
- Know the properties of standard 2D and 3D shapes
- Begin to apply this knowledge to <u>problem solving</u>

# SATS

- Taken in May 2023;
- 4 tests: 2 reading 20 marks each; 2 maths arithmetic (25 marks) and reasoning (35 marks)
- Taken in either a whole class, setting, small groups or sometimes individual.
- Writing assessment based on children's independent work in class.

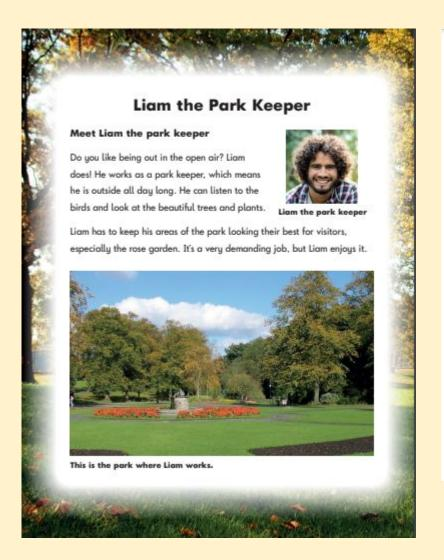
# Reading SATs

Paper 1: text and questions are on the same page

Paper 2: separate reading booklet and answer booklet; more challenging text and questions.

"Let's find the paints," said JJ.	=
"Can we paint the shed wall?" I asked.	
"Yes," said JJ. "It is a really boring colour!"	
JJ fetched the steps. He said, "These steps are a bit	
wobbly. I will paint the top bit."	NO.
He climbed up and painted a basketball net and	
a red ball going into it. I painted some beautiful	tury.
flowers and some grass.	
Why did JJ agree to paint the shed wall?  Why did JJ paint the top of the shed?	1 mark
Tick one.	
Jasmine didn't like painting.	
The steps were dangerous.	
He knew what to paint.	
Mum would like what he painted.	1 mark

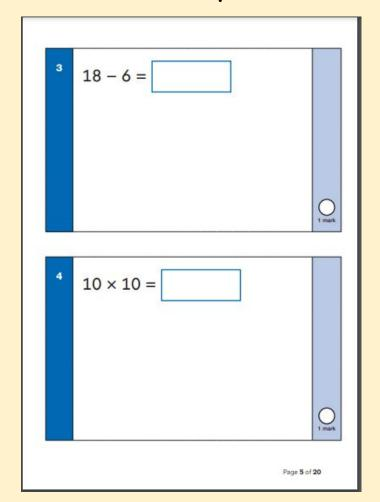
# Reading SATs

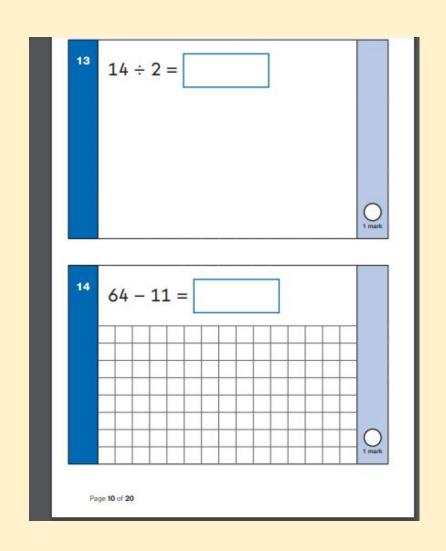


(page 4)	
1 Liam works	
Tick one.	
outside all of the time.	
at a desk when it is cold outside.	
outside when it is sunny.	
at a desk all of the time.	O 1 mark
(page 4)	
2 Which area of the park does Liam keep particularly nice	
for visitors?	
<u></u>	0
	1 mark

# Maths SATs

### Arithmetic: 25 questions






## Maths SATs

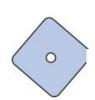
Reasoning: 35 marks

Questions can be read to the children.

8 Circle the **three** dice that add up to **13** 

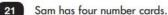
















Use three of his cards to make these correct.



30 A shop has 12 bags of crisps.

It sells  $\frac{1}{4}$  of the bags.

How many bags of crisps did the shop **sell**?







# Contact details:

Miss Lloyd:

slloyd@woodcroft.barnet.sch.uk

Miss Holden:

rholden@woodcroft.barnet.sch.uk

Or send a private message via Google classroom.